

#### **DESIGN OF EFFICIENT PISTACHIO ORCHARDS**

Craig Kallsen, Citrus and Pistachio Farm Advisor University of California Cooperative Extension **Kern County** 661-868-6221 cekallsen@ucanr.edu

Carl Fanucchi, Pistachio Consultant and Industry Veteran

Some pre-planting issues to investigate before designing the orchard (Some of these topics will be discussed in more detail in other presentations – also see www.coststudies.ucdavis.edu)

Does the farm have a suitable climate (enough heat units, low summer and fall rainfall, sufficient chilling, no late spring frosts)?

Does the farm have suitable soils?

Is suitable and sufficient water available and what type of irrigation system will you choose? How long will it take to receive trees from the nursery? Which rootstock and scion cultivar will you select and why?

Does the farm have power for irrigation pumps? How soon can you get it?

Where is the money for the farm and, at least, 5 or 6 years of a negative balance sheet coming

Who will farm them?

Who will buy the nuts? Where is the processor?

# **Major Orchard Design Considerations Discussed in this** presentation:

Tree Density, Tree Design,
Pollinizer Placement And an Orchard Floor Management System. The Well Designed Orchard Should Create a Farm That Ensures:

- earliest economic return per acre
- maximum production per acre at tree maturity
- Least management cost

Sometimes these goals may be mutually exclusive.

The leaf canopy is what catches the energy from the sun to produce nuts. The more energy caught – the more nuts to harvest.

The questions are:

- How long will it take an orchard to achieve full leaf canopy and still leave room for machinery access to shake and catch the nuts.
- How many tree trunks do you need to hold up a full orchard leaf canopy at maturity?

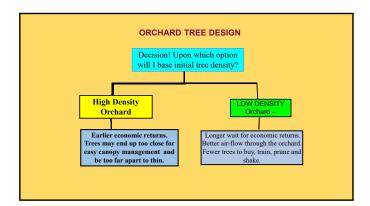


If trees are too close,

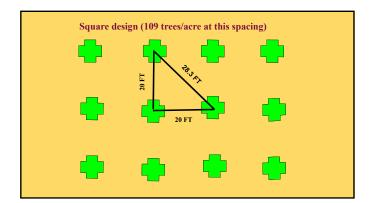
- Trees eventually crowd together shading the lower tree canopy (nuts borne higher in tree and air flow restricted which may mean more fungal problems).
- Pruning costs increase to maintain equipment access to the orchard and tree isolation for shaking.
- You paid for too many rootstocks, budded/trained too many trees and now have to prune too many trees.
- Trees should be at least 12 ft. apart so that the mechanical shaker frame (typically 22 ft. long) will be able to access the tree trunk.

## If trees are too far apart,

- Potential per acre yield may be permanently reduced or delayed for many years.
- If trees are too far apart and grow too large, nuts will fall outside of the catching frame at harvest.
- How big a trunk circumference can we shake efficiently? All else being equal, closely spaced trees will grow slower, due to inter-tree competition for light and nutrients.



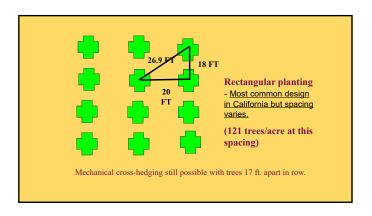




Spacing the trees closer together in the row may pay off where trees grow slower due to hardpans, high salt, excessively high boron, or for other reasons.

Trees in poor growing environments will take longer to provide full canopy leaf cover, so yield will benefit by higher tree numbers for a longer period of time after planting.

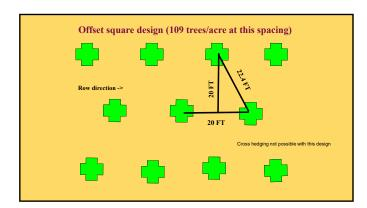
The variety 'Golden Hills' appears to be a smaller tree and can be spaced closer together down the tree row, than for example 'Kerman'.

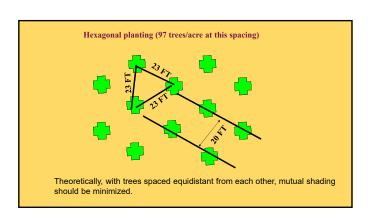


It may be particularly advantageous for organic growers with square or rectangular plantings to leave enough room between trees in the row to cross-cultivate for weed control in orchards.

For all growers, allowing sufficient space between trees for crosshedging, will provide an additional means of canopy control, especially so if labor costs continue to rise.

Obviously, if you plan to cross-cultivate or eventually cross-hedge the orchard, trees should  $\underline{\it not}$  be planted on a berm.





# Number of Trees Per Acre at Different Rectangular Plantings (planting density is a function of soil/water quality and cultivar)

Row x Tree Spacing	Approximate Trees/acre
19 x 15	153
20 x 15	145
19 x 16	143
20 x 16	136
19 x 17	135
20 x 17	128
20 x 18	121
20 x 19	115
20 x 20	109

Trees per acre =  $\frac{43500 \text{ it}}{\text{Row spacing (ft) x Tree spacing (ft)}}$ 

In pistachio, male and female flowers are borne on different cultivars.

There are male trees and female trees. Male trees do not bear nuts.

Male trees have to be dispersed through the orchard so that female trees are pollinated.

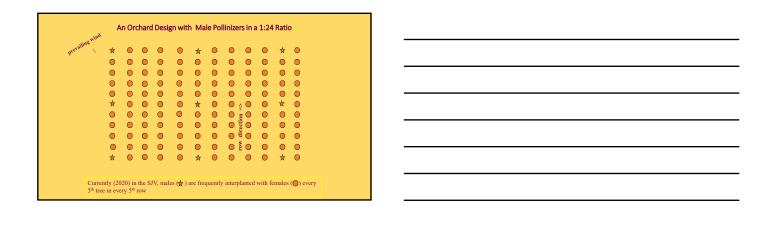
Pollen is blown to female trees. Bees are not involved in pollination, although they do gather pollen from the flowers on male trees.



In the San Joaquin Valley of California, with the advent of more "low chill – warm winter" years, the trend is to plant more than one male variety. In "low chill – warm winter" years, male – female bloom synchrony may be lost as male trees tend to bloom later than their normally synchronous female.

For example, in 'Kerman' orchards, in addition to the 'Peters' male, the earlier-blooming male cultivar 'Famoso' may be planted as it will have better synchrony with Kerman in 'low-chill/warm winter' scenarios.

I will discuss suggested pollinizers for the various cultivars in the " Pistachio Cultivars in California" presentation later this morning.



# **Row Length?**

Rows longer than 1/4 mile should have a break (access road) to allow equipment to turn around if necessary.

Reason - A bank-out wagon on an "on" year cannot carry all the production from a row over a quarter mile in a length.




Have a harvest loading site -

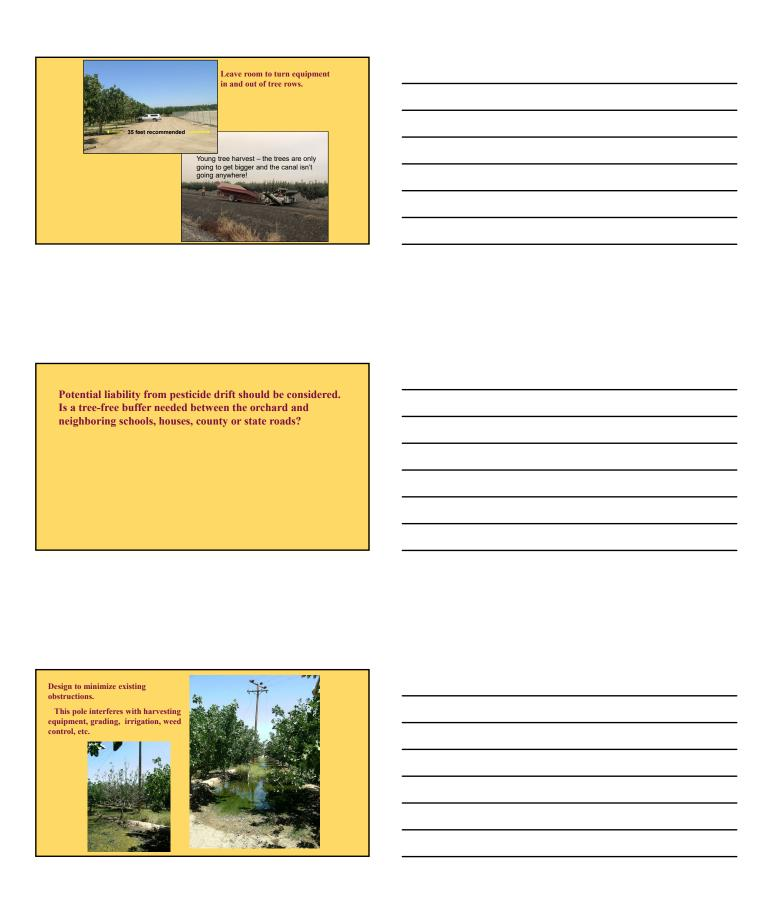
A loading site should be contiguous to every 40 acre block. A single loading site can service 160 acres. A loading site is typically 50 ft x 500 ft.








Leave plenty of room around county roads, poles, reservoirs, filters, and pumps so that harvesting and other equipment can turn or pass easily.







Some of the materials used to control dust on farm service roads are as follows:

- •Water
- ·Lignosulfate dust binders

- New or recycled asphalt
  Heavy road oil
  Washed gravel
  -Crushed rock or decomposed granite
  -Vinyl/acrylic emulsion/polymers
- Organic materials

The Natural Resource Conservation Service has a program to provide advice and financial help with dust control at: https://www.nrcs.usda.gov/wps/portal/nrcs/detail/ca/air/quality/?cid=nrcs14

4p2\_064217

It is not necessary to plant pistachio on a raised berm.

If you are planning to plant the trees on a raised berm, you should know why you are planting on a raised berm.



Raised berms can be a problem if you plan to cross-hedge the orchard. If they are too wide and/or tall they can interfere with the harvest equipment

### Reservoir Considerations


- Will a reservoir be needed and how big?
  - How does the irrigation district deliver water? Is the delivery interval so long or slow that you will have to store large volumes of water for considerable periods of time?
  - Does the district provide pressurized water on demand?
  - Are you using a well? Will you need a reservoir for pressure control or for storing water pumped at off-peak electrical rates?
  - Will you need a settling pond for silt or sand or other debris or capacity for back-flushing of filters or capturing/recovering drainage from field.
  - <u>Engineering</u> of the reservoir problems include building in steep topography, surface and deep drainage out of the reservoir, environmental considerations. Depending upon future environmental regulations, and your water quality or runoff - your reservoir could one day be labeled by a governmental agency as a wildlife refuge or toxic waste dump.

# OPTIONS FOR ORCHARD FLOOR MANAGMENT

- Complete cultivation (irrigation hose concerns?)
- Complete vegetation cover (disease concerns?)
- Complete herbicide control (erosion concerns?)
- Strip herbicide control down tree row with cultivation of middles
- Strip herbicide control down tree row with cover crops in middles
- Intercropping

## Strip herbicide control with cultivation









Cover crops may have multiple effects:

- insect/mite control (+/-)
- water relations (+/-)
- disease (+/-)
- nutrition (+/-)
- erosion control (+)
- vertebrate pests (gophers, mice, voles) (-)

We've got a lot to learn about cover crops.

# Interplanting in young pistachios

Because pistachio take more years to come into production than other perennial crops, some growers are interplanting cotton, melons or other crops between rows of young pistachio trees.

Blake Sanden, UCCE Farm Advisor in Kern County, has explored the economics of this.



There can be financial advantages to interplanting when the pistachios are young, but make sure that you know how to grow the interplanted crop before

- attempting interplanting. Potential problems:
   weed control (herbicides), phytotoxicity, registration
   fertilizers, irrigation, discing roots, harvest timing, etc.
- shading
- pests meadow mice (voles), insects and mites





PLAN WELL AND GOOD LUCK!	