
# 2013 AMADOR COUNTY



# AGRICULTURAL CROP & LIVESTOCK REPORT

# The Amador County Fair

In 2013 the 26th District Agricultural Association celebrated its 75th anniversary. The first fair was held in Ione, CA in 1887 on what is now known as Howard Park. In 1938 it moved to Plymouth and was held in a large tent on the playground area of what is now Plymouth Elementary School. The first fair held in Plymouth resided on 8.06 acres and by 2013 it has grown to 42.06 acres mainly due to generous donations from the community.

In its 75 years the Amador County Fair has gained a reputation for being one of the best small county fairs because of its family-like atmosphere, range of entertainment and unique exhibits.

Main features of the fair are the Frontier Town, constructed with authentic pieces of history gleaned from around the state, the Saw Mill outfitted with a working steam-powered sawmill and various antique equipment and the Wine Garden. The layout of the fairgrounds are ideal in terms of pedestrian traffic, vendor access and livestock and carnival needs.

The fair is governed by a nine-member board of directors who are appointed by the Governor of California to serve a four-year term. The list of past and present directors is fairly lengthy but each one has given their time, talents and energy to help secure the fair's position as a cherished element of Amador County. The first board president was Harold Colburn who held the position for twenty years.

Volunteers have also had an important role in the fair. One such consummate volunteer was Evalynn Bishop who gave her time until she was ninety years old. Evalynn tended the flowers, oversaw Junior exhibits, promoted 4-H throughout the community and established the standard for landscaping that continues to delight fair patrons today.

The Amador County Fair is held the last weekend in July. Read more about the Fair at www.amadorcountyfair.com.

## **DEPARTMENT OF AGRICULTURE / WEIGHTS AND MEASURES**

LOCATION: 12200-B AIRPORT ROAD, MARTELL, CA • PHONE (209) 223-6487 • FAX (209) 223-3312 MAIL: 12200-B AIRPORT ROAD, JACKSON, CA 95642-9527 • email: agriculture@amadorgov.org



August 26, 2014

Karen Ross, Secretary
California Department of Food and Agriculture
and
The Honorable Board of Supervisors
County of Amador

In accordance with the provisions of Section 2279 of the California Food and Agriculture Code, I am pleased to present Amador County's Annual Agricultural Crop and Livestock Report for 2013. The report represents estimated acreage, yield and gross value of agricultural products in Amador County.

The total gross production value for all agricultural commodities produced in 2013 was \$40,393,020. This is a 16.79% increase from last year's production value of \$34,584,662 and marks the fourth consecutive year of growth. The primary increases were timber at 34.21% and wine grapes at 21.64%.

The figures contained in this report represent gross values of agricultural commodities and do not reflect production costs or net returns to growers. These production values only partially reflect the overall measure of the economic impact agriculture has on the local economy. Processing, transporting, marketing and other farm-related services significantly multiply the value agriculture has to Amador County.

I wish to express my appreciation to the agricultural producers, organizations, and public agencies that have cooperated in providing data for this report. I would also like to express sincere thanks to my staff, especially Barry Clark who compiled the report.

Respectfully submitted,

Patricia M. Lesky

Agricultural Commissioner

#### **AMADOR COUNTY**

#### **BOARD OF SUPERVISORS**

THEODORE F. NOVELLI, CHAIRMAN DISTRICT III
JOHN PLASSE DISTRICT I
RICHARD M. FORSTER DISTRICT II
LOUIS D. BOITANO DISTRICT IV
BRIAN ONETO DISTRICT V

#### **DEPARTMENT OF AGRICULTURE**

AGRICULTURAL COMMISSIONER
SEALER OF WEIGHTS AND MEASURES
PATRICIA M. LESKY

**AGRICULTURAL AND STANDARDS INSPECTORS** 

BARRY P. CLARK CARRIE R. BASSETT

ADMINISTRATIVE SECRETARY CAROLYN M. SCALABRINO

#### FRUIT AND NUT CROPS

	YEAR	HARVESTED ACRES	PROD. / ACRE	TOTAL UNITS	PRICE / UNIT	TOTAL VALUE
	2013	4037.12	3.61	14574	\$1,284	\$18,713,020
*WINE GRAPES	2012	4000	3.24	12960	\$1,187	\$15,383,520
	2013	146	0.69	101	\$3,387	\$342,087
WALNUTS	2012	272	0.38	103	\$2,120	\$218,360
	2013	60.5				\$143,412
**MISC	2012	50.5				\$104,319
	2013					\$19,198,519
TOTALS	2012					\$15,706,199

<sup>\*</sup> Weighted Average Determination

#### FIELD CROPS

	YEAR	HARVESTED ACRES	PROD. / ACRE	TOTAL UNITS	PRICE/ UNIT	TOTAL VALUE
HAY,	2013	299	6.44	1926	\$275	\$529,529
ALFALFA	2012	384	5.63	2162	\$230	\$497,242
*HAY,	2013	857				\$527,076
GRAIN	2012	757				\$455,693
**HAY,	2013	475				\$177,000
OTHER	2012	457				\$148,959
PASTURE	2013	2050			\$85	\$174,250
IRRIGATED	2012	2050			\$80	\$164,000
PASTURE	2013	156801			\$28	\$4,390,428
& RANGE	2012	156801			\$28	\$4,390,428
***MISC.	2013	229				\$282,949
CROPS	2012	351				\$436,506
TOTALS	2013					\$6,081,233
TOTALS	2012					\$6,092,828

<sup>\*</sup> Wheat For/Fod, Oats For/Fod

<sup>\*\*</sup> Olive Oil, Kiwis

<sup>\*\*</sup>Dry Land Hay, Ryegrass For/Fod,
\*\*\* Safflower, Corn For/Fod

#### LIVESTOCK AND POULTRY

	YEAR	NUMBER OF HEAD	WEIGHT (CWT)	PRICE/ HEAD	TOTAL VALUE
**CATTLE &	2013	9000	0	\$1,180	\$10,620,000
CALVES	2012	8700	0	\$897	\$7,803,900
**HOGS &	2013	25	0	\$180	\$4,500
PIGS	2012	50	0	\$300	\$15,000
**SHEEP &	2013	2000	0	\$188	\$376,000
LAMBS	2012	2000	0	\$188	\$376,000
**MEAT	2013	350	0	\$400	\$140,000
GOATS (Breeding)	2012	300	0	\$400	\$120,000
MEAT	2013	950	0	\$175	\$166,250
GOATS	2012	950	0	\$175	\$166,250
*MISC.	2013				\$608,253
WIGC.	2012				\$704,878
TOTALS	2013				\$11,915,003
TOTALS	2012				\$9,186,028

<sup>\*</sup> Milk Goats, Rabbits, Game Birds, Fish, Poultry

<sup>\*\*</sup> Sold by the head

LIVESTOCK AND POULTRY PRODUCTS	YEAR	TOTAL VALUE
WOOL, MOHAIR	2013	\$43,425
AND APIARY PRODUCTS	2012	\$60,600

### MISCELLANEOUS

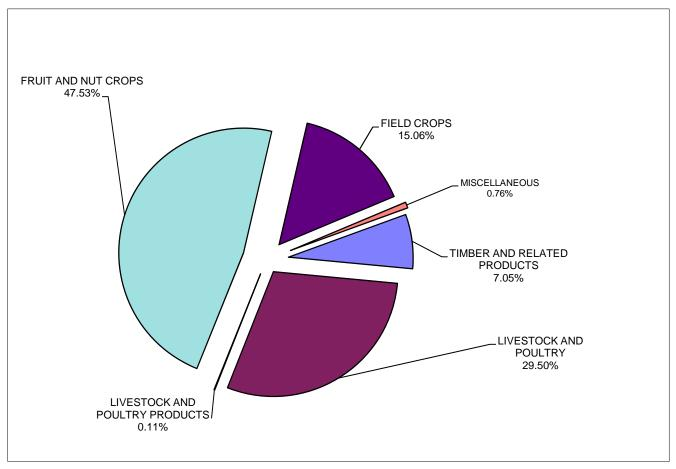
	YEAR	TOTAL VALUE
*~FRESH VEGETABLES	2013	\$39,750
~! KESIT VEGETABLES	2012	\$1,137,162
CHRISTMAS TREES	2013	\$16,500
CHRISTIVIAS TREES	2012	\$16,200
NURSERY STOCK	2013	\$251,036
NORSERT STOCK	2012	\$264,000
TOTALS	2013	\$307,286
TOTALS	2012	\$1,417,362

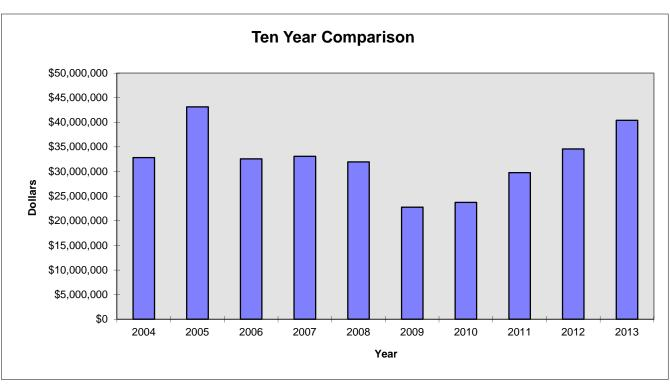
<sup>\*</sup> Farmers Market, Pumpkins,

#### TIMBER AND RELATED PRODUCTS

YEAR	HARVESTED BOARD FEET	TOTAL VALUE
2013	9,979 MBF	\$2,847,555
2012	7,718 MBF	\$2,121,645

<sup>~</sup> Farmers Market decrease reported by market manager





RECAPITULATION			
	2012	2013	
TIMBER AND RELATED PRODUCTS	\$2,121,645	\$2,847,555	
LIVESTOCK AND POULTRY	\$9,186,028	\$11,915,003	
FRUIT AND NUT CROPS	\$15,706,199	\$19,198,519	
FIELD CROPS	\$6,092,828	\$6,081,233	
MISCELLANEOUS	\$1,417,362	\$307,286	
LIVESTOCK AND POULTRY PRODUCTS	\$60,600	\$43,425	
GRAND TOTAL	\$34,584,662	\$40,393,020	

STATISTICS			
TOTAL LAND AREA	363500	acres	
WILLIAMSON ACT LAND	93113	acres	
EL DORADO NATIONAL FOREST	78079	acres	
BLM LAND	8572	acres	
TIMBER PRESERVE LAND	28021	acres	
PASTURE AND RANGELAND	156801	acres	
LAND IN FARMS	*155187	acres	
FARMS IN COUNTY	*461		

<sup>\* 2012</sup> Census of Agriculture - County Data

TOTAL FOR THE PAST TEN YEARS				
2004	\$32,840,674	2009	\$22,755,641	
2005	\$43,127,023	2010	\$23,722,989	
2006	\$32,557,563	2011	\$29,777,623	
2007	\$33,075,168	2012	\$34,584,662	
2008	\$31,953,169	2013	\$40,393,020	

#### SUSTAINABLE AGRICULTURAL REPORT

BIOLOGICAL CONTROL PROGRAMS				
PEST	AGENT/MECHANISM	PROGRAM		
KLAMATH WEED	KLAMATH WEED BEETLE	COUNTY WIDE		
ITALIAN THISTLE	SEEDHEAD WEEVIL	COUNTY WIDE		
PUNCTURE VINE	STEM & SEED WEEVIL	COUNTY WIDE		
ASH WHITE FLY	ENCARSIA WASP	COUNTY WIDE		
YELLOW STARTHISTLE	BANGASTERNUS ORIENTALIS	COUNTY WIDE		
YELLOW STARTHISTLE	EUSTENOPUS VILLOSUS	COUNTY WIDE		
YELLOW STARTHISTLE	LARINUS CURTUS WEEVIL	COUNTY WIDE		
YELLOW STARTHISTLE	YELLOW STARTHISTLE GALL FLY	COUNTY WIDE		

PEST PREVENTION ACTIVITIES				
PEST ERADICATION				
RUSSIAN KNAPWEED	HAND PULLED	6 SITES		
PERENNIAL PEPPERWEED	CHEMICAL / HAND PULLED	3 SITES		

PEST EXCLUSION				
TYPE	SHIPMENTS INSPECTED	REJECTIONS		
TRUCKS	32	0		
GYPSY MOTH	2	0		
GLASSY-WINGED SHARPSHOOTER	68	0		

PEST DETECTION  INSECT TRAPPING PROGRAM		
GYPSY MOTH	150	
MEDITERRANEAN FRUIT FLY	27	
JAPANESE BEETLE	25	
ORIENTAL FRUIT FLY	11	
MELON FRUIT FLY	11	
LIGHT BROWN APPLE MOTH	27	
GLASSY-WINGED SHARPSHOOTER	31	
EUROPEAN GRAPEVINE MOTH	22	

CERTIFIED FARMERS MARKETS		
NUMBER OF MARKETS	NUMBER OF VENDERS	
4	14	

ORGANIC FARMING STATISTICS	
TYPE OF FARM	NUMBER OF FARMS
VEGETABLES	1
WINE GRAPES	3
CATTLE	1