# Curing Standing Range Forage with Herbicides<sup>1</sup>

## BURGESS L. KAY AND DONALD T. TORELL<sup>2</sup>

Specialist, Department of Agronomy and Range Science; and Specialist, Department of Animal Science, University of California, Davis.

# Highlight

Paraquat applied to standing annual range forage at anthesis of the grasses resulted in standing hay 57 to 77% higher in protein. Crude fiber was decreased and phosphorus increased. Forage production was generally lower with treatment, because the growing season was shorter. Palatability of dry forage was improved. Lambs on treated forage gained more rapidly. No physiological or pathological changes were found in the lambs. Spraying resulted in less grass and more clover in the year following spraying.

The forage picture on ranges of cismontane California is normally one of feast or famine. During much of the year forage is of low quality although these lands are generally productive, producing dry matter of 1,000 to 6,000 lb/acre. The vegetation is made up almost entirely of annual species of grasses, legumes, and forbs. These plants make most of their growth in a short spring period and then mature and die as days lengthen, temperatures rise, and the moisture supply is abruptly cut off. Total digestible nutrients reach a peak during maximum vegetative growth and decline as the forage matures. Protein and phosphorus decline soon after maturity (Guilbert et al., 1944). Protein is generally more acutely deficient than phosphorus. Wagnon et al. (1942) showed that, without supplements, all classes of cattle lost weight soon after the first of July, regardless of forage abundance. Van Dyne (1965a,b) showed that annual grass protein varied from 2.2 to 3.5% in August, and that fistula samples from cows and sheep declined from 9.5% protein in early summer to 6.9% in late summer.

Nitrogen loss began at flowering in soft chess (Bromus mollis L.) and continued until senescence, whereas losses in subclover (Trifolium subterraneum L.) began after seed setting in Australia.<sup>3</sup> Nitrogen loss was mainly from the herbage, and was probably lost by volatilization to the air. Frank

<sup>&</sup>lt;sup>1</sup>Received April 24, 1969; accepted for publication July 14, 1969.

<sup>&</sup>lt;sup>2</sup>We thank Mr. Joe Ruckman, Department of Agronomy and Range Science, and John Bryan, Department of Animal Science, both of the University of California, for help in making the many laboratory analyses; Chevron Chemical Co., for paraquat and diquat and financial support; and David D. Sharp, B. D. Robinson, Peter D. Lawler, and William Stonebridge, of Plant Protection Limited, Imperial Chemical Industries, England and Australia, for reading the manuscript.

<sup>&</sup>lt;sup>3</sup> P. Lapins and E. R. Watson, personal communication. C.S.I.R.O. Division of Plant Ind., W. A. Lab., Forest Park, W. A.

	Year of treatment									One year later	
Treatment	Forage yield	Crude	Crude fiber Ash Lignin Protein				otein	Silica- Silica- free free fibre protein			
	6/24	6/24	9/16	6/24	9/16	6/24	9/16	6/24	9/16	5/25	5/25
Control (no treatment)	3650	32.0	30.0	10.3	13.1	10.8	9.8	8.9	8.0	29.2	9.3
Paraquat-treated 4/29	3410	27.2	26.8	12.1	11.5	11.8	11.1	14.9	13.0	25.1	12.1
Paraquat-treated 5/12	3450	29.9	28.8	11.2	13.0	11.4	10.8	13.9	12.1	25.4	11.1
Mowed 5/12	3340	30.1	28.6	8.6	13.8	10.7	10.1	13.9	12.6	28.6	9.8
LSD .05	NS	1.1	1.5	NS	NS	0.6	0.4	2.3	1.9	2.1	1.8
.01		1.6	2.2			0.8	0.6	3.2	2.8	3.0	2.6

Table 1. Production (lb/acre) and chemical composition (%) by dates of sample of mowed and paraquat treated vegetation in year of treatment and following year.

(1954) also suggested that nitrogen could be lost directly to the air.

Sneva (1967) suggested applying the herbicide paraquat (1,1'-dimethyl-4,4'-bipyridinium ion) at anthesis to arrest the redistribution of nutrients in the herbage portion of range grasses during curing. Spraying paraquat at concentrations as low as 0.2 lb/acre on crested wheatgrass (Agropyron desertorum (Fish. ex Link Schult.)) arrested the decline of protein, phosphorus (P), potassium (K), and calcium (Ca) in dry summers. In wet summers, however, the decline of P, K, and Ca was greater in paraquat-treated forage.

The studies reported here were made to test the use of paraquat, diquat(6,7-dihydrodipyrido [1,2-a:2',1'-c]pyrazinediium ion), and cacodylic acid (hydroxydimethylarsine oxide) on the annual vegetation of cismontane California to evaluate nutrient retention. Most of the work was at the University of California Hopland Field Station, at an elevation of 800 ft in the North Coastal Range of California, with an annual rainfall of 35 inches. An additional plant study was made about 100 miles east, at the U. C. Sierra Foothill Range Field Station, at an elevation of 640 ft, in the foothills of the Sierra Nevada, with a rainfall of 39.41 inches in the year of the trial.

Since this study consists of a number of different trials with both plants and animals over a period of four years, each of these trials is considered separately. The methods, results, and discussion are presented with each trial.

# Mowing vs. Spraying Subclover

Forage from a subclover pasture sprayed with paraquat at 2 lb/acre at two dates is compared with unsprayed forage and forage mowed on the second spraying date. Paraquat was applied in 63 gpa total volume, with X-77 added as surfactant at the rate of 0.09% vol/vol. The siclebar mowed forage was left as it fell in the field.

Dominant pasture species were 40% Mt. Barker

subclover, 19% foxtail fescue (Festuca megalura Nutt. or Vulpia megalura Rydb.), 12% soft chess, and 8% wild barley (Hordeum leporinum Link.).

At the first spraying date, April 29, subclover was in full bloom and soft chess was in the dough stage. At the second spraying date, May 12 (also the mowing date), subclover and soft chess were still green whereas fescue was <sup>1</sup>/<sub>3</sub> brown.

Forage samples were clipped to ground level (3 ft<sup>2</sup> from each treatment in all 4 replications) on June 24 and September 16. Samples were ovendried and forage yield determined. Each was analyzed for Kjeldahl nitrogen, lignin, ether extract, total ash, and crude fiber. The plots were sampled again a year later, on May 25, and yields, nitrogen, and crude fiber were determined on a silica-free basis. Pasture composition was determined by the step-point method (Evans and Love, 1957) at spraying and, again, a year later.

Protein content (nitrogen  $\times$  6.25) was increased significantly by both spraying treatments and by mowing (from 8.88% on the check to 13.88–14.94% on the treatments) (Table 1), with no significant difference between spraying and mowing. Protein retention between the two sample dates was similar, with all treatments losing about 10% of the retained protein in the 12-week period. Crude fiber was reduced from 32% on the check to 27–30% on the treatments. Lignin, however, increased in both spraying treatments but not in the mowed.

Species composition differed strikingly a year after treatment (Fig. 1). The spraying treatments prevented grass seed production, which reduced grass density the following year. The reduction in grass was accompanied by an increase in subclover. Subclover in the sprayed treatments was nearly double that in the mowed or check treatments.

This change in composition was reflected in forage quality the second year. Protein was still significantly higher in both sprayed treatments than in the check, but no increase was apparent in mowed plots. Crude fiber was also significantly

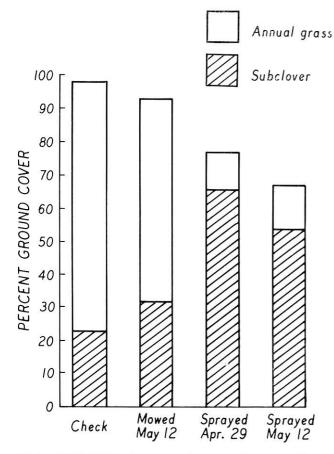


FIG. 1. Effect of spraying or mowing on species composition on May 13, one year after spraying.

lower in the sprayed treatments, but not in the mowed.

Grass seed production was probably arrested by both the spraying and mowing treatments, yet reduction in grass was far greater with spraying. This may be due to the greater efficiency of spraying treatments in arresting seed development. However, Warboys and Ledson (1965) showed that paraquat residues on mulch reduce emergence. Paraquat residues were measured on old mulch in some studies reported elsewhere in this paper. Whether these residues were great enough to prevent emergence is not known.

Grass reduction did not always result in legume increase. In experiments where legumes were initially few in number, the reduction in grass density encouraged invasion of weedy broadleaf annuals—especially coast fiddleneck (*Amsinckia intermedia* F & M). In adjacent spraying trials grazed by sheep, however, legumes dominated.

#### Paraquat on Resident Range

Experiment 1.—Small plots of resident range  $(10 \times 15 \text{ ft})$  were sprayed with paraquat (1 lb/acre) plus X-77 (0.1% vol/vol) at 64 gpa on May



FIG. 2. Sprayed area (on right) 8 days after paraquat application. Other forage is still green.

10, 1965 (Fig. 2). The 10 plots treated ranged in elevation from 550 ft to 2900 ft. Average species composition was 77% annual grass, 8% resident annual clovers, and 15% miscellaneous annual forbs. Soft chess, the most abundant grass, varied in maturity from hard dough and 100% green, at the highest elevation, to ½ brown, at the lowest elevation. The plots, plus an adjacent unsprayed area of equal size, were fenced immediately after spraying.

Forage yields were measured at spraying and at approximately monthly intervals after spraying. Three square feet were clipped to ground level in each treatment and check at each date and ovendried before weighing. Samples were analyzed for Kjeldahl nitrogen, crude fiber, silica, ash, and ether extract.

Forage yields declined significantly as the season progressed, but no difference was found between sprayed and unsprayed treatments. The forage began to shatter after the July sample, making it increasingly difficult to pick up the sample. Yields averaged 2,660 lb/acre at the time of spraying, in May, and 1,700 lb in the final clipping, in October. Ratliff and Heady (1962) found a lesser decline in forage yield—10% from July through August.

Protein content of the forage before spraying varied from 12.25%, at the highest elevation, to 6.94% at the lowest, because of differences in maturity (Table 2). Protein content decreased significantly between spraying and the first sample, on July 15. Unsprayed plots lost 50% of their protein, whereas the paraquat-sprayed plots lost only 11%. Neither treatment lost significantly more during the period July 15 to October 18.

Crude fiber, 27.96% at spraying time, increased at the August 17 sample to 35.26% in the unsprayed plots, and 31.90% in the sprayed plots. It

	Prot	ein	Crude	fiber	Ether extract		
Date	Check	Para- quat	Check	Para- quat	Check	Para- quat	
May 10 (date							
of spraying)	9.0	9.0	28.0	28.0	2.25	2.25	
July 15	4.5	8.0	31.2	27.6	1.68	1.42	
Aug. 17	4.2	7.8	35.3	31.9	1.64	1.32	
Sept. 7	4.3	7.4	34.7	32.1	1.55	1.35	
Oct. 18	4.1	7.4	35.2	33.1	1.62	1.43	
LSD <sup>1</sup> .05	0.8		0.9		0.12		
.01	1.0		1.3	3	0.16		

Table 2. Chemical composition (%) of forage sprayed with paraquat compared with unsprayed. Data are means of ten replications calculated on a silica-free basis.

<sup>1</sup>For differences between curing treatments for the same date or for differences among dates for different curing treatments.

was higher in the unsprayed plots and at the final clipping, on October 18: 35.23%, compared with 33.09% in the sprayed samples.

Ether extract (as a measure of fat) was slightly higher in the unsprayed plots. No further decline in ether extract was noted after July 15 in either treatment.

Experiment 2.—An experiment at the Sierra Station in the spring of 1966 was planned to evaluate paraquat applications of 0,  $\frac{1}{16}$ ,  $\frac{1}{8}$ ,  $\frac{1}{4}$ ,  $\frac{1}{2}$ , 1, and 2 lb/acre. Before any treatments were applied, however, the vegetation matured and dried abruptly because of wind and high temperatures. The site was mowed after maturity, and the plant material removed.

The following season's growth was allowed to remain ungrazed, which resulted in an essentially all-grass sward consisting of approximately 80% soft chess, 15% annual ryegrass (Lolium multiflorum Lam.), and 5% slender wild oats (Avena barbata Brot.). A split-plot design was used to allow spraying at three different stages of maturity. The first spraying date was April 24, at which time the grasses were all headed but at the pre-anthesis stage. They were a solid sward (100% ground cover) about 14 inches high. The second spraying date was May 8, when all grasses were in anthesis and 24 inches high. The third spray was never applied, because grasses matured quite suddenly after the second treatment.

On both spraying dates cacodylic acid was tested at rates of 0, 2, 4, and 8 lb/acre in an adjacent experiment of similar design.

The herbicides were applied in a total volume of 84 gpa, with X-77 at 0.1% vol/vol in the paraquat solution but none in the cacodylic acid. The sky was overcast on the first application, and clear on the second.

In an effort to improve forecasts of maturity date, soil moisture was measured with gypsum

	Percent protein							
Treatments		vested 17/67	Harvested 9/18/67					
(lb/acre)	A1	<b>B</b> <sup>2</sup>	A	В				
Paraquat								
0	7.8	7.3	8.0	8.3				
1/16	10.8	8.1	10.8	8.7				
1/8	11.5	9.6	11.1	9.9				
1/4	11.8	9.5	11.4	10.0				
1/2	11.4	8.8	11.4	9.5				
1	11.4	9.4	12.2	10.8				
2	11.8	11.2	10.2	9.6				
LSD <sup>3</sup>	2.2	2.1	1.9	NS				
Cacodylic acid								
0	7.5	7.5						
2	9.8	8.8						
4	11.2	8.6						
8	9.7	10.2						
LSD <sup>3</sup>	2.2	1.4						

Table 3. Protein content of annual grasses treated with

paraquat and cacodylic acid.

<sup>1</sup>A, sprayed April 24, 1967.

<sup>2</sup> B, sprayed May 8, 1967.

<sup>3</sup>Least significant difference at .05 level.

electrical-resistance blocks at depths of 6, 12, 18, 24, and 30 inches. Forage samples were collected on both spraying dates and again on July 17 and September 14, and analyzed for protein.

Protein content at the spraying dates was respectively 8.6 and 9.5%. These values were reduced to 8.0 and 8.3 by the final harvest, more than three months after maturity (Table 3). This small reduction was apparently due to the abrupt termination of the growing season, which served to cure the green plants in a very short period. The grass was nearly all brown 10 days after anthesis. In most other studies, protein in unsprayed grasses declined to 3-5% by the end of summer.

Because of this high protein retention by unsprayed forage, differences due to spraying were less than in the other experiments. Percent protein was significantly greater in many treatments with both paraquat and cacodylic acid. Protein values were nearly always greater in forage sprayed at the earlier date. Paraquat at <sup>1</sup>/<sub>16</sub> lb/acre was enough to produce an increase in protein at the first date, whereas <sup>1</sup>/<sub>8</sub> lb/acre was required at the later date. With cacodylic acid, 2 lb/acre was sufficient at the first date whereas 8 lb/acre was required at the second.

Forage continued to grow on the unsprayed treatments even after the second spraying date. This resulted in 4,000 lb/acre dry matter, 1,000 lb more than most treatments. This additional growth was enough to balance the increase in protein content, with the result that unsprayed areas sometimes exceeded sprayed treatments in pounds of protein produced per acre. Thus, protein production per acre was not increased significantly by spray treatments. Increased consumption of sprayed forage noted in the other trials may result in an increase in utilized protein following spraying.

Although <sup>1</sup>/<sub>46</sub> lb/acre was enough to retain protein at the earlier spraying date, plants were only about 30% brown in this treatment, compared with 80% from 2.0 lb/acre observed four days after spraying. At least <sup>1</sup>/<sub>4</sub> lb/acre was required to produce a 50% browning.

Protein retention was not affected by 1.85 inches of rain falling between the second spraying and first harvest.

Forage maturation to the brown stage seems well correlated with soil moisture in the top 12 inches of soil. The plants were nearly all brown on May 18, at which time soil moisture had reached the permanent wilting point at both the 6- and 12-inch depths. At the 18- and 30-inch depths, however, considerable moisture remained for another 5 to 8 days. Thus, soil moisture in the top foot plays a part in determining when the grasses dry. Maximum temperatures during this period were in the 90's (°F), which was also important in effecting the rapid maturity.

Ground-cover reduction varied in the season after spraying. Thirty days after germination, reduction was more than 90% in treatments of  $\frac{14}{4}$ lb/acre or more of paraquat at the early date and 1/2 lb/acre or more at the second spraying date. With cacodylic acid, reduction was 100% from only 2 lb/acre. Some reduction in ground cover was probably due to destruction of the previous season's seed crop. Large quantities of seed are known to carry over from year to year, however, so loss of one year's seed should not produce the great reduction in ground cover noted here. The presence of growth inhibitors in the straw of soft chess, shown by Greenwood and Kimber (1967), could be a factor. Also the possibility of herbicide residues on the plant material should be considered.

Cover reduction might not have been as drastic if the plant material (i.e., growth inhibitors or herbicide residue) had been removed by grazing, or if subclover had been present. Also, this situation would provide an excellent opportunity to establish more productive species, such as subclover and hardinggrass (*Phalaris tuberosa* L. var. *stenoptera* (Hack.) Hitchc.).

# Paraquat vs. Diquat Rates

Paraquat and diquat were applied logarithmically (Yates et al., 1960) to a sward of 60%

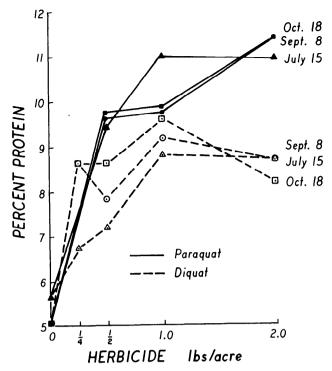


FIG. 3. Effect of paraquat and diquat on the protein content of forage.

soft chess, 14% foxtail fescue, 4% clover, and 22% miscellaneous annual forbs. Soft chess was in the hard dough stage, all green, and fescue was starting to dry. Spray applications started at 2 lb/acre for each herbicide and were applied at 84 gpa. X-77 was applied in both the concentrate and diluent, at 0.1% vol/vol. Application was at 4:30 p.m. on May 11, at a temperature of 80 F. Paraquat was applied as paraquat dimethylsulfate and diquat as diquat dibromide.

The four replications were sampled on July 14, September 8, and October 18; samples were analyzed separately for protein and crude fiber. Results appear in figures 3 and 4. Either paraquat or diquat at ½ lb/acre was sufficient to cause protein retention. Protein values were 9.4–11.2% with paraquat, 7.5–9.4% with diquat, and 5.0–5.6% in the unsprayed forage. There was no significant difference between sample dates.

Crude fiber in the unsprayed forage increased from 30.1% on July 14 to 35.3% on October 18. This probably represents a loss by shattering of plant parts lowest in fiber.

Crude fiber content was reduced significantly by ½ lb or more of paraquat or diquat at all dates except July, when crude fiber content in the diquat treatments did not differ from that in the unsprayed forage. Differences in crude fiber due to rates of diquat and paraquat, dates, and interaction of rates and dates were all significant at the .01 level.

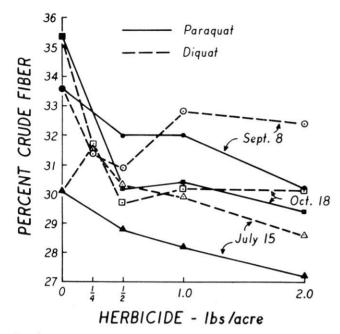


FIG. 4. Effect of paraquat and diquat on the crude fibre content of forage.

Total phosphorus was increased by paraquat from 0.213% in the check to an average of 0.338% for the three treatments (Table 4). Phosphorus values were similar for all rates of paraquat. Phosphorus declined throughout the season in both the check and paraquat-treated forage until there was no significant difference, at the end of the season.

Potassium and calcium were not affected significantly by spraying. Potassium declined markedly through the summer, whereas calcium remained unchanged or increased slightly.

#### **Grazing Trials**

Three separate grazing trials were conducted on paraquat-cured forage at the Hopland Field Station. Sheep were used in all trials.

Table 4. Percent of phosphorus, potassium, and calcium content of forage treated with various rates of paraquat at 3 sampling dates.

Treatmen	P	Phosphorus			Potassium			Calcium		
(lb/acre)		9/8	10/28	8/6	9/8	10/28	8/6	9/8	10/28	
Check	.213	.106	.090	1.25	0.32	0.16	1.11	1.22	0.96	
Paraquat										
2.0	.339	.150	.126	1.35	0.36	0.18	1.09	1.31	1.33	
1.0	.354	.133	.126	1.30	0.30	0.18	0.98	0.94	1.10	
0.5	.321	.134	.128	1.20	0.30	0.18	0.90	1.00	1.14	
$LSD^1$	.046	.028	NS	NS	NS	NS	NS	NS	NS	
$LSD^2$	.065	NS		_						

<sup>1</sup>Least significant difference at .05 level.

<sup>2</sup>Least significant difference at .01 level.




FIG. 5. After 28 days of sheep grazing, the unsprayed area (in the center) remains ungrazed whereas the sprayed (on right and left) is moderately utilized.

First Trial.—The first trial was on a 1.5 acre subclover-annual grass pasture. Composition at spraying was 52% legumes (mostly Mt. Barker subclover in full bloom), 45% annual grasses (mostly annual fescue and soft chess), and 3%forbs. The soft chess was still green, but the fescue was  $\frac{1}{3}$  brown.

The pasture was sprayed in the afternoon of May 11, 1964, with paraquat cation at 2.0 lb/acre in total volume of 50 gpa containing X-77 at 0.05% vol/vol. This relatively high rate of paraquat was used because trials a few weeks earlier and other studies by Kay (1964, 1968) had shown subclover very resistant to paraquat. Sheep were turned in on June 24, when the pasture was all brown.

On June 10 the forage was a very dark color. Spores of the fungus *Alternaria* rose in a cloud when one walked through the pasture. This was probably the result of late May and early June rains totaling 0.85 inch. This did not appear to affect the acceptability of the forage to the sheep. In all trials, sheep preferred paraquat-sprayed forage to the unsprayed forage (Fig. 5).

Three ewe lambs were autopsied by Pathology Department personnel<sup>4</sup> on September 9 after grazing sprayed pasture 77 days. Nothing abnormal was found.

The ten remaining lambs retained their average weight of 73.5 lb from June 24 to October 13.

Spraying had some effect on pasture composition one year later. Paraquat plus summer grazing by sheep increased the subclover from 40 to 52%. Soft chess, ryegrass, and wild barley were reduced from 26 to 1%. Annual fescue remained the same, probably because this species had set seed before spraying. Forbs, largely filaree (*Erodium* sp.), increased from 3 to 18%.

<sup>&</sup>lt;sup>4</sup>University of California School of Veterinary Medicine.

Total ground cover in the winter after spraying was reduced to 25%, predominantly subclover. The pasture recovered to 100% ground cover by spring.

Second Grazing Trial.—The annual legume Lana woolypod vetch (Vicia dasycarpa Ten.) was selected for this trial. In earlier trials vetch had proven much easier than subclover to desiccate with paraquat. Vetch also persists better under nongrazing during the growing season. Subclover rapidly decreases under nongrazing and the pasture becomes grass-dominant.

The three 0.56 acre treatments were: paraquat sprayed at 1.0 lb/acre at early bloom (May 11) and at full bloom (June 3), and an unsprayed pasture as a check. On July 7, ten sheep per treatment were turned in on the unsprayed and the late-sprayed pastures. Two lambs in the unsprayed group and one lamb in the late-sprayed group died from viral pneumonia during the first month.

Forage yield was 5,200 lb/acre on the carlyspray, 7,500 lb on the late-spray, and 8,000 lb on the unsprayed areas, reflecting the amount of growth that took place after each spray treatment. There was a small amount of sprouting and regrowth of the vetch on the pasture sprayed the earliest.

Protein measurements on July 15 were respectively 13.3, 13.1, and 9.9%. Total protein production was 693, 982, and 854 lb/acre, which reflects regrowth. Early treatment resulted in a net loss of protein per acre, whereas later spraying resulted in an increase of 128 lb/acre.

Samples taken near the end of the grazing season, on September 8, showed protein to be respectively 11.1, 7.9, and 7.1%.

From July 7 to September 9, lambs on the sprayed vetch gained 9.8 lb, compared with 4.6 lb on unsprayed vetch. This was significantly different at the .05 level of probability. From September 9 to October 6, lambs on sprayed vetch lost 2.5 lb whereas those on the unsprayed vetch gained 1.7 lb. We feel this is because the forage supply had decreased more in the sprayed field, and the lambs were not getting enough to eat.

Third grazing trial.—This trial consisted of two pastures—one sprayed on May 10 with paraquat at 1.0 lb/acre, and an adjacent unsprayed field as a check. The sprayed field was 70% grass, mostly soft chess and annual rycgrass in anthesis, 11% legumes, largely bur clover (*Medicago hispida* Gaertn.), and 19% forbs, compared with 51, 36, and 13%, respectively, in the unsprayed field. Total forage yield at spraying was 2,920 lb/acre and a month later was 2,670 and 3,820 lb/acre on the sprayed and unsprayed fields, respectively, indicating considerable growth on the unsprayed field. Seven lambs were turned into each pasture on July 7 and left for 91 days.

Forage samples collected September 8 showed the protein in sprayed and check pastures to be respectively 10.00% and 7.56%. Protein value in the unsprayed pasture was not excessively low, but the increase due to spraying resulted in increased lamb weights.

The lambs on sprayed pasture gained an average of 12.1 lb, compared with 6.7 lb on the unsprayed pasture, a difference significant at the .10 level. A small percentage can be important in that a higher protein content in feed increases microbial activity in the rumen (Oh et al., 1969). The increased activity digests feed at a faster rate, which increases rate of passage, allowing the animal to eat more. As shown by Blaxter et al. (1961), an increase in digestibility from 50 to 55% is actually more than a 10% increase. Since this increases voluntary intake, the energy available above maintenance increases more than 100%.

Forage samples were collected 66, 92, and 120 days after spraying and analyzed for paraquat ion residue.<sup>5</sup> Paraquat levels declined considerably between the first and second samplings, though a significant amount remained. Values at the three dates were 74.4, 33.2, and 37.6 ppm paraquat ion. Rain (0.53 inch) fell between the second and third samples. These residues are greater than those reported by Sneva (1967), which were taken in a year with rainfall of 2.54, 0.90, and 2.04 inches for June, July, and August. This rainfall may account for lower residues in his work, due both to leaching and to dilution by forage regrowth.

The composition of the sprayed pasture was changed in the following year. Grass, legume, and forb components were respectively 33, 21, and 46% in the sprayed pasture, and 51, 17, and 32% in the unsprayed.

Several plots of Italian thistle (*Carduus pycno-cephalus* L.) were treated with paraquat at  $\frac{1}{2}$  lb/ acre, and the plants were harvested on July 15 for chemical analysis. Treated thistle had 12.7% protein content, compared with 3.4% for the unsprayed. Likewise, crude fiber content was 22.4% for the treated and 34.5% for the untreated thistle. The sheep readily consumed the sprayed thistle.

### Summary and Conclusions

Paraquat was very effective as a desiccant to cure standing annual range forage just prior to natural maturing of the plant. Diquat and cacodylic acid were less effective on resident range, but were not tried on subclover or vetch.

Desiccation of plants at this growth stage made a standing hay 57 to 68% higher in crude protein

<sup>&</sup>lt;sup>5</sup> Paraquat residues were determined by Diablo Laboratories, Berkeley, California.

for a subclover-grass pasture, 77% higher for a 77% annual grass pasture, and 34% higher on a vetch pasture.

Forage palatability is enchanced by treatment. Whether this is due to increased crude protein and phosphorus, decreased crude fiber, or other factors is not known.

Lambs grazing on forage treated with paraquat gain more rapidly than lambs grazing on naturally matured forage. Total sheep days per acre, however, were less on treated forage than on untreated because sprayed pastures had fewer total days of growth and therefore less forage production. Also, the lambs probably consume more forage per day, further reducing carrying capacity.

No physiological or pathological changes were found in lambs that had grazed paraquat-treated forage.

The treated plots varied considerably in botanical composition one year after spraying. Annual grasses were greatly reduced in number, especially if much plant residue was left from the preceding year. When subclover was a dominant plant, its percentage was increased in the following year. Weedy plants invaded the area when subclover density was low.

Ground cover was about 25% in the winter following spraying, but increased to 100% by early spring.

Chemical composition of plants was similar in mowed plots and sprayed plots.

Weedy nuisance plants such as Italian thistle can be converted to palatable nutritious feeds by spraying with paraquat before they mature.

#### Literature Cited

- BLAXTER, K. L., F. W. WAINMAN, AND R. S. WILSON. 1961. The regulation of food intake by sheep. Animal Production 3:51–61.
- EVANS, R. A., AND R. M. LOVE. 1957. The step-point method of sampling—A practical tool in range research. J. Range Manage. 10:208–212.
- FRANK, H. 1954. On the nitrogen loss of ageing plants. Planta 44:319-40.

- GORDON, AARON, AND A. W. SAMPSON. 1939. Composition of common California foothill plants as a factor in range management. Calif. Agr. Exp. Sta. Bull. 627.
- GREENWOOD, E. A. N., AND R. W. L. KIMBER. 1967. Inhibition of germination and root growth by extracts of *Bromus mollis* L. straw. Field Station Record, 6:55–60 (CSIRO, Kojonup, W. A.).
- GUILBERT, H. R., G. H. HART, K. A. WAGNON, AND H. Goss. 1944. The importance of continuous growth in beef cattle. Calif. Agr. Exp. Sta. Bull. 688.
- HART, G. H., H. R. GUILBERT, AND H. Goss. 1932. Seasonal changes in the chemical composition of range forage and their relation to nutrition of animals. Calif. Agr. Exp. Sta. Bull. 543.
- KAY, BURGESS L. 1964. Paraquat for selective control of range weeds. Weeds 12:192–194.
- KAY, BURGESS L. 1968. Effects of paraquat on yield and composition of a subclover-hardinggrass pasture. Weeds 16:66-68.
- OH, H. K., W. M. LONGHURST, AND M. B. JONES. 1969. Relation of nitrogen intake to rumen microbial activity and consumption of low-quality roughage by sheep. J. Ani. Sci. 28:272–278.
- RATLIFF, R. D., AND H. F. HEADY. 1962. Seasonal changes in herbage weight in an annual grass community. J. Range Manage. 15:146–149.
- SNEVA, FORREST A. 1967. Chemical curing of range grasses with paraquat. J. Range Manage. 20:389–394.
- VAN DYNE, GEORGE M. 1965a. Chemical composition and digestibility of plants from annual range and from pure stand plots. J. Range Manage. 18:332–337.
- VAN DYNE, GEORGE M., AND H. F. HEADY. 1965b. Dietary chemical composition of cattle and sheep grazing in common on a dry annual range. J. Range Manage. 18: 78-86.
- WAGNON, K. A., H. R. GUILBERT, AND G. H. HART. 1942. Experimental herd management. In: Hutchison, C. B., and E. L. Kotk. The San Joaquin Experimental Range. Calif. Agr. Exp. Sta. Bull. 663: 50–82.
- WALLACE, JOE D., F. A. SNEVA, R. J. RALEIGH, AND C. B. RUMBURG. 1966. Digestibility of chemically cured range forage. Proc. West Sec. Am. Soc. An. Sci. 17:385–390.
- WARBOYS, L. B., AND S. LEDSON. 1965. The effect of paraquat treated grass mulch on the rate of emergence and growth of barley, rape, and perennial ryegrass seedlings. J. Brit. Grassland Soc. 20:188–189.
- YATES, W. E., AND F. M. ASHTON. 1960. Logarithmic dosage sprayer. Agr. Eng. 41:436-438, 442.

## NOTICE OF NEW PUBLICATIONS

Society members, publishers, and authors should send to the Editor or the Book Review Editor contributions on new significant publications of interest to Society members. Write-ups should be restricted to one paragraph. Pertinent contributions will be included in the BOOK REVIEWS section under NEW PUBLICATIONS.