IMPROVEMENT OF THE DECISION SUPPORT SYSTEM FOR IPM OF PRUNE BROWN ROT (DSS-PBR) IN 2002

Yong Luo and Themis J Michailides

The following two improvements have been made in the Decision Support System for IPM of Prune Brown Rot (DSS-PBR) in 2002:

1. For the decision supports during blossom period, low and high temperature limits have been considered and included in the system as follows. If the daily maximum temperature in the following 3 days is less than 50° °F (10° C) or the daily minimum temperature is greater than 86° F (30° C), there is no risk of blossom infection, and the user can exit and visit the system after 3 days. If not, then the user should continue to answer the simple questions to obtain the decision supports (Figure 1).

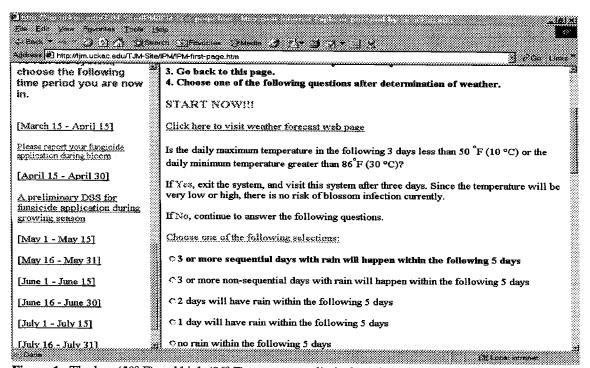


Figure 1. The low (50° F) and high (86° F) temperature limits have been included in the decision support on fungicide application to reduce risk of blossom blight.

2. We have finished a preliminary decision support model for fungicide application in mid- and late-season to reduce risk of latent infection and fruit rot. The user can click the title "A preliminary DSS for fungicide application during the growing season" (left frame in Figure 2). Before using the model (system), users needs to have information on the level of latent infection in their orchards. They or private laboratories can determine the latent infections by using the protocol of the Overnight Freezing Incubation Technique (ONFIT; http://tjm.uckac.edu/TJM-Site/onfit/ONFIT.htm). Or, simply the user can have a rough estimate of latent infection level to just get an idea whether a fungicide spray would be necessary. The information that the user needs to input in the model includes the current date and the corresponding latent infection level (Figure 3). After submission,

the decision support can be found at the bottom of the same page below the line marked "Submission Results". There are four possible recommendations regarding fungicide application: a) No need to spray; b) Wait for 1-2 weeks to determine the necessity of spray; c) Refer to the reference table to see the probability of historical risky weather; and d) Spray fungicide immediately (Figure 4). When the user clicks the "Click here button to check the statistics of historical weather conditions", the model will give the table showing the probabilities of low, moderate, and high risks of latent infection based on calculations from 18 years for 32 locations in California (Figure 5). Users can make a decision on fungicide application according to the possible risks in their specific location based on historical weather data.

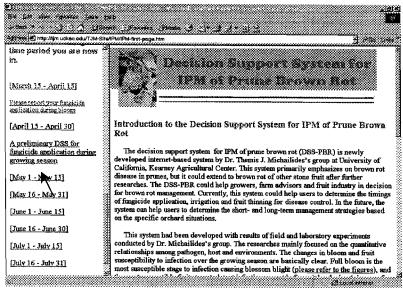


Figure 2. A new but preliminary decision support model for fungicide applications in mid- and late-season (indicated by the arrow) has been completed in 2002.

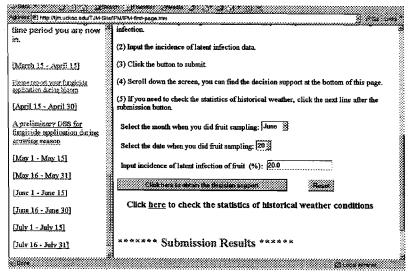


Figure 3. The user needs to input the date and the corresponding latent infection level and submit the answers to obtain a decision support on fungicide application.

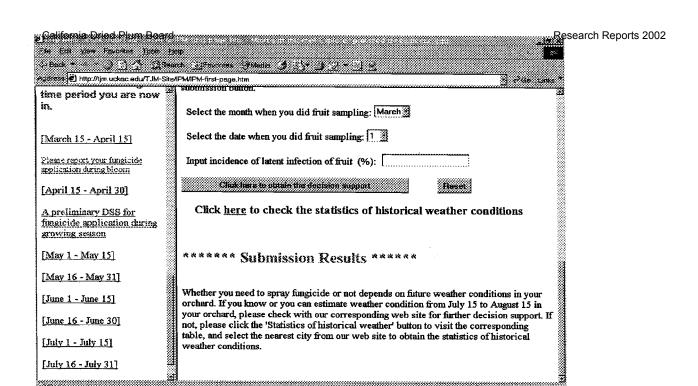


Figure 4. After submission, the user can scroll down to the bottom of the same page to obtain the "Submission Results."

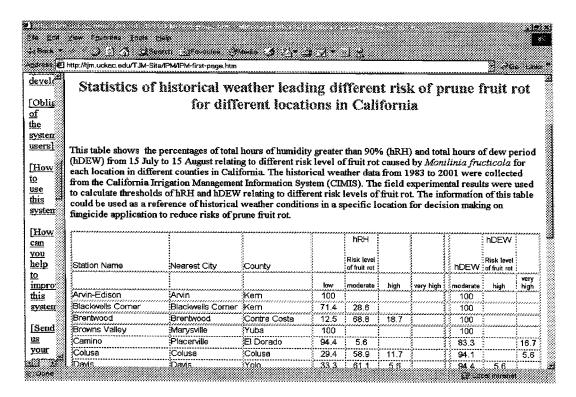


Figure 5. Users can use the above table to determine the probability of weather conditions that could lead to low, moderate or high risks of latent infection at a specific location. The risks were calculated from historical weather data for 18 years.