LIVESTOCK JUDGING

Patrick Davis

MU Extension

Johnson County Livestock Specialist



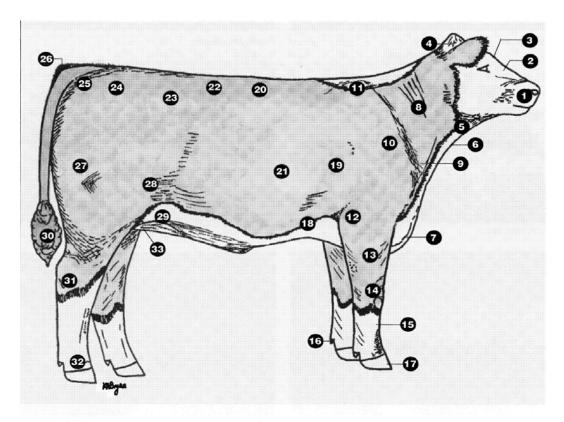
Introduction

- Terminology
- Note taking
- Judging classes



Cattle

- Market
 - Steers and heifers
- Breeding
 - Heifers and Bulls




- 1 muzzle
- 2 face
- 3 forehead
- 4 poll
- 5 throat
- 6 dewlap
- 7 brisket
- 8 neck
- O HECK
- 9 point of shoulder10 shoulder
- 11 top of shoulder
- 12 elbow

- 13 forearm
- 14 knee
- 15 cannon
- 16 dewclaw
- 17 hoof
- 18 lower forerib, fore flank
- 19 forerib
- 20 back or top
- 20 bac 21 rib
- 22 Ioin
- 23 hook or hip
- 24 rump

- 25 pin bone
- 26 tailhead
- 27 quarter
- 28 stifle
- 29 rear flank
- 30 switch
- 31 hock
- 32 pastern
- 33 udder (cow, heifer), cod (steer), scrotum (bull)




- Priorities
 - Muscle
 - Forearm
 - Loin
 - Ribeye
 - Hip
 - Stifle
 - Quarter
 - Base Width



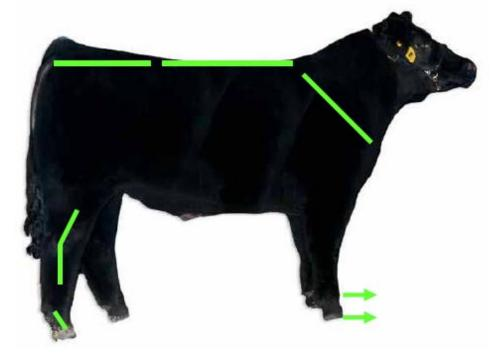


- Priorities
 - Finish
 - Brisket
 - Down Top
 - Over Ribs
 - Around Tailhead
 - Drop to flank
 - Cod or udder fat






- Priorities
 - Evaluating Structure
 - Front foot alignment
 - Shoulder angle
 - Strength of topline
 - Levelness and length of hip
 - Set to hock
 - Set to pastern
 - Heaviness of structure





- Priorities
 - Evaluating Rib/Feeding Ability
 - To ensure feedlot efficiency and correct fat deposition
 - Width of chest
 - Depth of body
 - Rib Shape
 - Uniformity of body depth





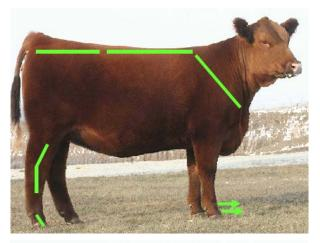
- Priorities
 - Balance and Eye Appeal
 - Proportional animal
 - Animal fits together correctly
 - Length of neck
 - Levelness
 - Smoothness
 - Attractiveness






Breeding Cattle

- Priorities
 - Functionality
 - Structural Correctness
 - Optimal Rib Shape Design
 - Depth of rib
 - Spring and shape of rib








Breeding Cattle

- Priorities
 - Growth performance
 - Sell cattle on a per pound basis
 - Optimal frame size to limit mature weight and maintenance cost
 - Evaluating growth performance
 - Length of face
 - Length of cannon
 - Length of body
 - Weight of animal





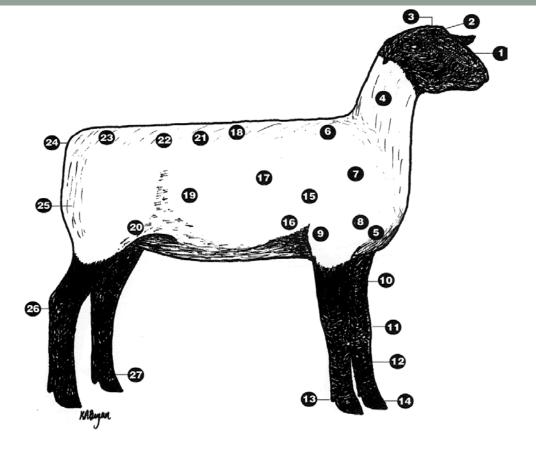
Breeding Cattle

- Balance and Eye Appeal
 - Similar to the market steer
 - Attractiveness with refinement through the head, neck, and shoulders
- Muscling
 - Similar to market steer but you want it proportionate
 - Make sure a heifer looks like a heifer and a bull looks like a bull



Sheep

- Market sheep
 - Wethers
 - Ewes
- Breeding Sheep
 - Ewes
 - Rams

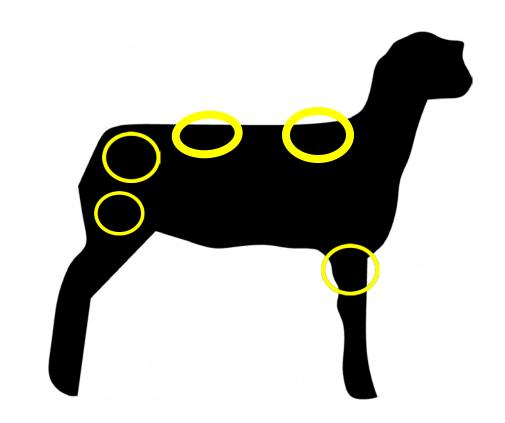


1	face	
2	forehead	
3	poll	
4	neck	
5	breast	
6	top of shoulder	
7	shoulder	
8	point of shoulder	
9	elbow	

forearm	19	middle
knee	20	rear flank
cannon	21	loin
dewclaw	22	hip
foot	23	rump
forerib	24	dock
lower forerib	25	leg
rib	26	hock
back or top	27	pastern
	knee cannon dewclaw foot forerib lower forerib rib	knee 20 cannon 21 dewclaw 22 foot 23 forerib 24 lower forerib 25 rib 26

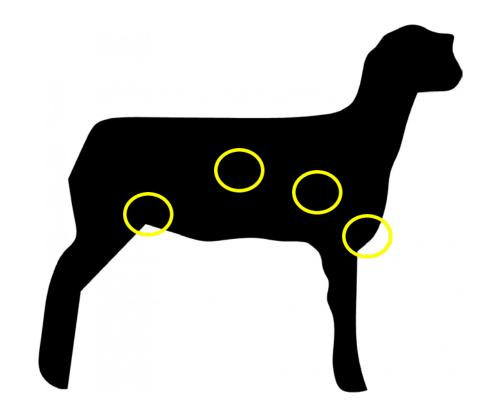


- Priorities
 - Muscling
 - Forearm
 - Rack
 - Loin
 - Hip
 - Leg
 - Base Width



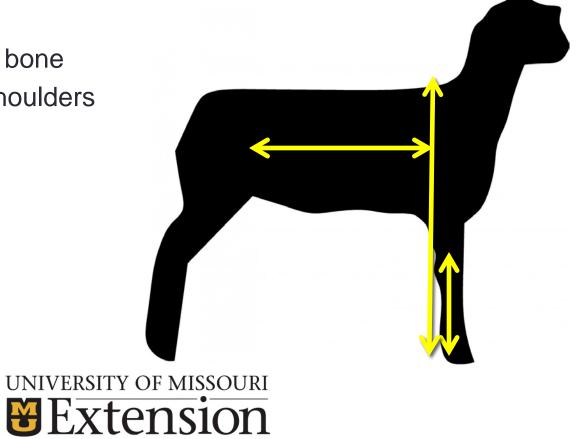


- Priorities
 - Finish
 - Breast/Chest Plate
 - Forerib
 - Over Ribs
 - Flank
 - Twist





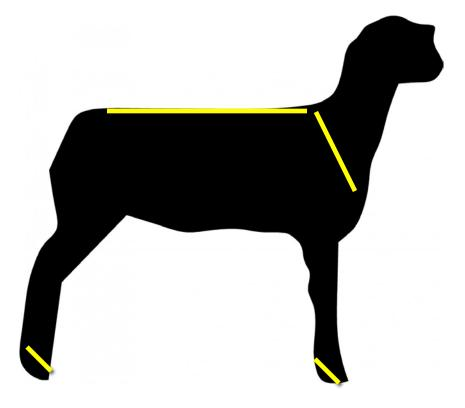
- Priorities
 - Growth
 - Length of cannon bone
 - Height at top of shoulders
 - Length of body
 - Weight






Priorities

- Skeletal Correctness
 - Proper angle to shoulder and knee
 - Appropriate set to pastern
 - Levelness of top and dock set
 - Square set from hock to ground from behind
 - Heaviness of structure





- Priorities
 - Balance and eye appeal
 - Similar to other species
 - Tight chested
 - Smooth long front end
 - Level design
 - Rib shape





Breeding Sheep

- Priorities
 - Growth and Performance
 - Ability to offer future growth
 - Length of cannon bone, face, and body
 - Functionality
 - Similar to breeding cattle
 - Rib shape, structural correctness, strength of pasterns, length of stride



Breeding Sheep

- Priorities
 - Balance and Eye Appeal
 - Proportionate
 - Long, smooth front end
 - Clean thru shoulder and chest
 - Level design
 - Muscle
 - similar to market lamb



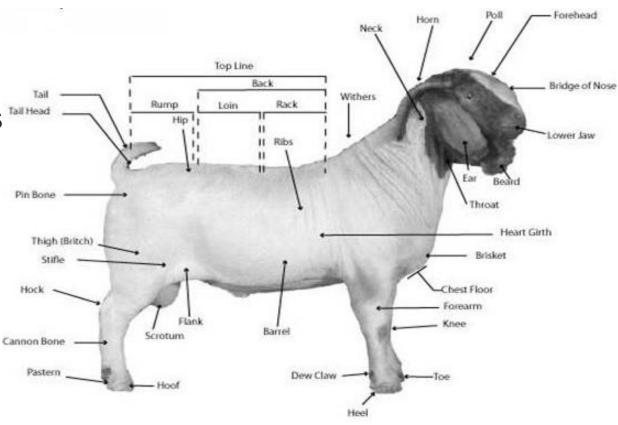
Goats

Market goats

Wethers or Does Tail Head

Breeding Goats

Bucks and Does

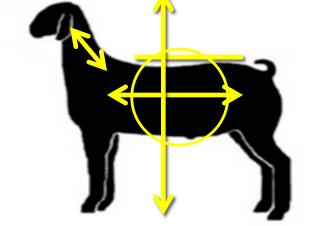




Market Goats

Priorities

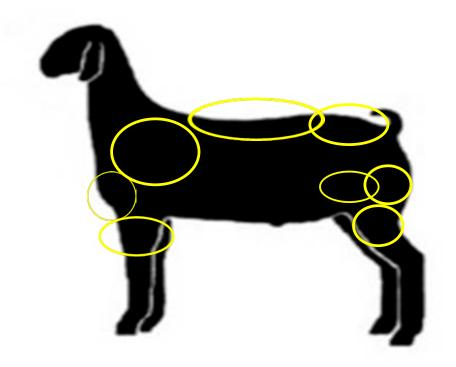
- Scale
 - Longer bodied
 - Bigger outlined, taller fronted, growthier
 - Youthful later maturing
 - Leveler designed
- Structure and Skeleton
 - Straight in lines
 - Square
 - Rib and body shape, production oriented
 - Longer fronted, nicer profiling, attractive design





Market Goats

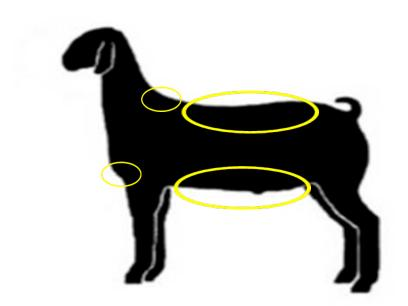
- Priorities
 - Muscle
 - LoinShoulder
 - RumpLeg
 - ChestRump
 - RackBase
 - ForearmStifle
 - Thigh





Market Goats

- Priorities
 - Leanness
 - Brisket
 - Withers
 - Topline
 - Lower 1/3





Breeding Goats

Priorities

- Similar to market goats
 - Size and Scale
 - Skeleton and Structure
 - Muscle
 - Condition
 - Easy fleshing
 - Lean
 - Volume
 - Rib shape, depth of body, capacity, width, flank depth and uniformity





Breeding Goats

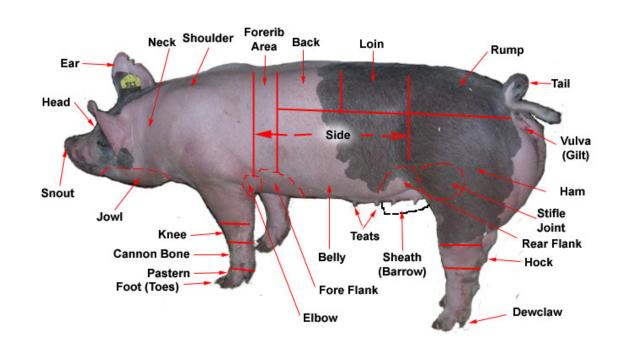
- Priorities
 - Maternal characteristics
 - Feminine
 - Smooth tight shoulder
 - Broody
 - Long clean front
 - Durable





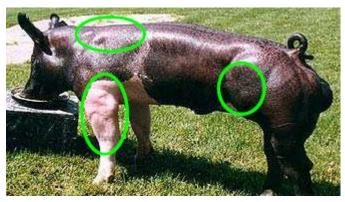
Swine


- Market hogs
 - Gilts
 - Barrows
- Breeding Swine
 - Boars
 - Gilts





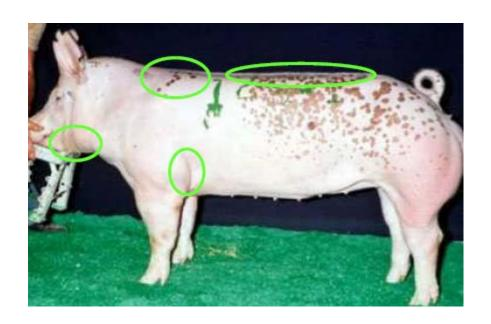
- Priorities
 - Muscle Content
 - Forearm
 - Blades
 - Loin
 - Ham-Loin Junction
 - Hip
 - Stifle
 - Ham





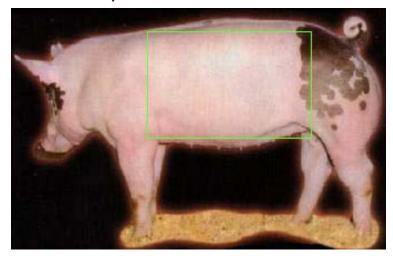



- Priorities
 - Leanness
 - Jowl
 - Over blades
 - Elbow pocket
 - Loin Edge
 - Seam of Ham
 - Lower one-third of body





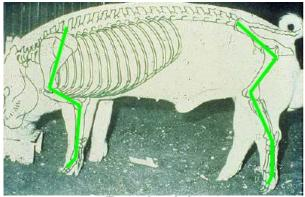
- Priorities
 - Skeletal Width and Dimension
 - Chest and base width
 - Rib Shape



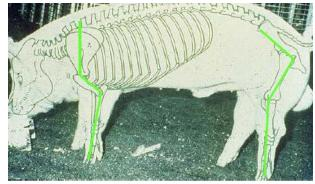




- Priorities
 - Structural correctness
 - Proper angle to scapula
 - Backward set and relaxed knee design
 - Correct angle to pastern
 - Looseness of hip and hock
 - Heaviness of Structure
 - Even and Wide Foot Design



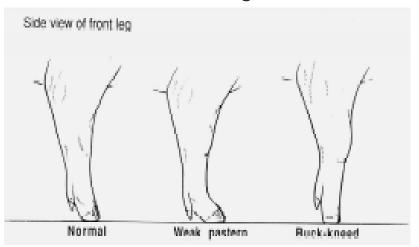
Desirable



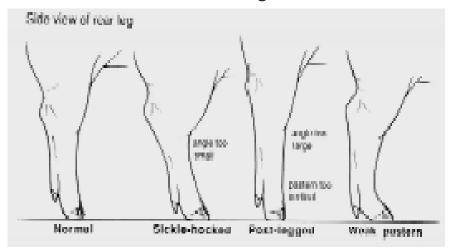
Undesirable



Front Legs



Rear Legs





- Balance and eye appeal
 - Proportionate
 - Level design
 - Youthful appearing
 - Hair coat and appearance





Breeding Gilts

- Priorities
 - Structural Soundness
 - Rib shape, body depth, base width
 - Adequate conditioned
 - Structurally correct
 - Growth performance
 - Genetics need to be fast growing and efficient
 - Adequate maturity
 - Adequate muscled





Breeding Gilts

Priorities

- Maternal characteristics
 - Vulva
 - Upturned and adequate size
 - Underline
 - Teats should be right size and spacing (no pin nipples)
 - At least 6 on each size and they should be uniform





Note Taking

Class 1:	Market Hogs		1-2-4-3			
Black-belted Gilt Le			ean, Heavy Muscled			
2. White Barrow, erect ears L		Large Framed, Big Boned				
Red Gilt, down ears		Light	Light Muscled, Fat			
4. White	e Barrow, down ears	ed, Fat, Sound				
1/2	leaner,		2/1	larger framed		
	trimmer middled			later maturing		
	fuller ham					
	wider based		-	more excess trim		
	carcass with more % lear	n		lacks the cutability		
		\perp				
2/4	bigger outlined		4/2	soundest of 4		
	pounds heavier					
	more production oriented	1				
	heavier carcass		-	early maturing		
				1 of 2 fattest pigs		
4/3	heavier muscled		3/4	larger framed		
	structurally correct					
			-	lightest muscled		
				1 of 2 fattest		
				poorest composition		
		1				



Judging Classes


















Placings and Reasons

My preferred alignment of the Market steers is 2341. Starting the class with a pair of heavier muscled, more complete steers, and of the pair I preferred the added advantages in expression to align him over 3. 2 is a long patterned, trimmer conditioned steer that measures longer and wider out of his hip. I appreciate the softer, more market ready look of 3 yet he also gets plainer in his design and a little courser fronted.

However despite these criticisms, 3 is a heavier muscled more correctly finished steer that has more volume and expression of muscle out of his hip and due to his external indicators suggest that he should be safer to role the choice stamp. I realize that 4 is bolder ribbed, however the Hereford is also the heaviest finished, shortest coupled steer in the class.

In my concluding pair of lighter muscled steers I still preferred the body and depth of 4. He is deeper bodied, bolder sprung steer that has a softer look and is closer to a marketable endpoint, I understand that they yellow steer is longer bodied cleaner designed, yet he is the flattest, narrowest made, lightest muscled steer in the class.



References

- www.ans.iastate.edu/clubs/judging/livestock/Basicsppt.pdf
- http://www.unce.unr.edu/4H/programs/stem/files/pdf/Livest ockJudgingManuaMissouri.pdf
- http://www.slideserve.com/nike/livestock-judging-reasonsare-not-all-the-same
- a1300d-pennsylvania-4-h-livestock-judging-manual.pdf

Questions





