San Diego Agricultural Planning Program Producer Needs Assessment Results

May 25, 2022

Codi Hale, Agricultural Outreach Assistant Resource Conservation District of Greater San Diego County







Resource Conservation District Carbon Farming Program



PLANNING



TECHNICAL ASSISTANCE



IMPLEMENTATION



MONITORING & ANALYSES





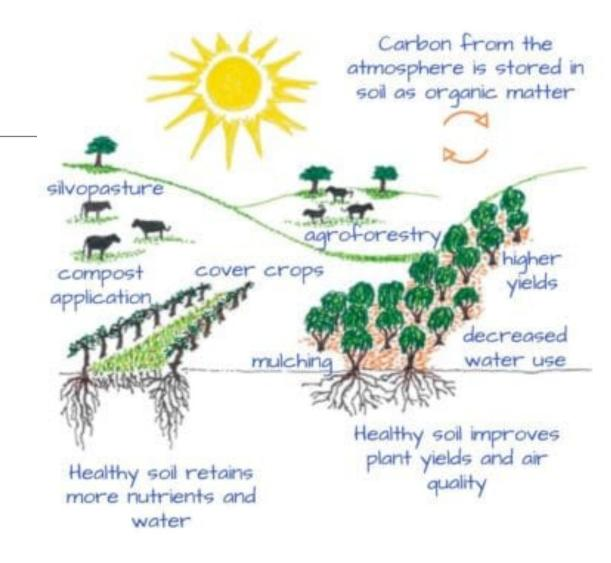






Regenerative Practices

- Goals include
 - > Soil health
 - Water retention
 - Sequester carbon
 - Resilience to climate change



San Diego Agricultural Planning Program

- > Sustainable Agricultural Lands Conservation (SALC) Planning Grant
- > Grant Funder: Department of Conservation
- ➤ Grant Manager: Priscilla Allen, San Diego Local Agency Formation Commission (LAFCO)
- ➤ Grant Duration: June 2021 May 2023




Other SALC Planning Grants

- Santa Clara County
- ➢ Inland Empire RCD



Mendocino Resource Conservation District



















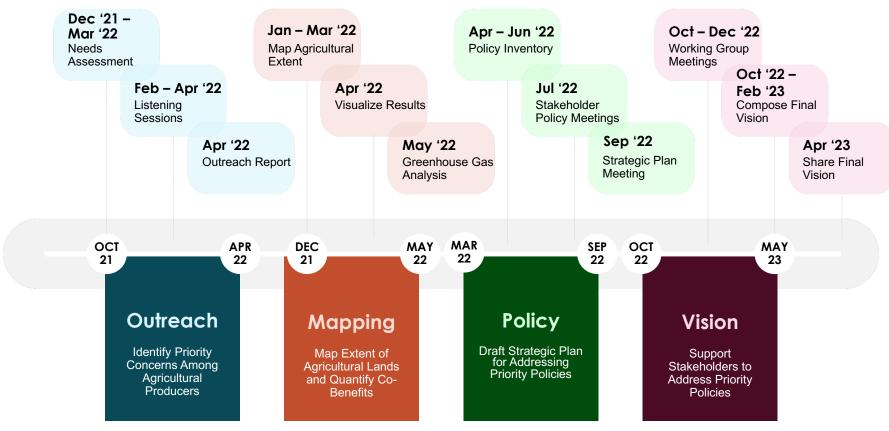


San Diego Agriculture Planning Program



Sustainable Agricultural Lands Conservation Grant

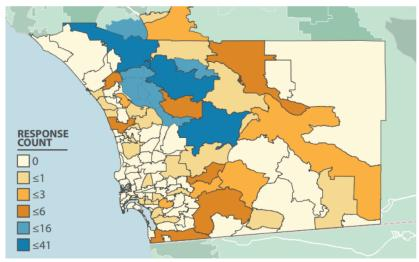
June 2021 – May 2023




UCANR 2018 Report

- Research Project
- Method of Survey Collection
- Demographics

Frequency Distribution of Survey Respondents by Zip Code







Producer Needs Assessment (PNA)

- Created with support from UC Cooperative Extension
- Eligibility Requirements
- Process of Distribution



Digital PNA

- Link and QR code available
- Eligibility requirements met prior to access
- 10 15 minutes

Direct PNA

- Phone or in person appointment
- 30+ minutes

## Which organization did you receive this assessment from?* ## Sco of Greater's san Diego County	Name*	
Which organization did you receive this assessment from?* Groot fereater San Diego County		Commercial Partners of Partner
Which organization did you receive this assessment from?* Cod Greater San Diego County		
Format: Bold for indicates that surveyor should circle one answer Where multiple answers can be selected, options are indented on the following line Conditional answers are indented on the following line Conditional answers are indentified with a NOTE in failure Conditional answers are indentified with a NOTE in failure Conditional answers are indentified with a NOTE in failure Conditional answers are indentified with a NOTE in failure Conditional answers are indentified with a NOTE in failure Conditional answers are indentified with a NOTE in failure Conditional answers are indentified with a NOTE in failure Conditional answers are indentified with a NOTE in failure Conditional answers are indentified with a NOTE in failure Conditional answers are indentified with a NOTE in failure Conditional answers Conditional		
Rold for indicates that surveyor should circle one answer	Which organization did you receive this assessment from?*	Date: Location: Surveyor Name/Organization:
Where is the main location of the agriculture, or have you within the last 10 years worked in agriculture, or have you withi	RCD of Greater San Diego County	
Conditional answers are indicated on the following line with "if so,"	Misson RCD	- Where multiple answers can be selected,
Sanyone helping you fill out this assessment?* Sanyone helping you fill out this assessment?*	☐ CHIP	
Sanyone helping you fill out this assessment?*	Foodshed	
Operation name What is your position at the operation? What is your position at the operation? What is your position at the operation (Ex: Farm or Ranch):* What is your position at the operation (Ex: Farm or Ranch):* What is your position at the operation (Ex: Farm or Ranch):* What is your position at the operation (Ex: Farm or Ranch):* What is your position at the operation? What is your years have you worked in agriculture, or have you within the last 10 years worked in agriculture, or a staff penon? Yes / No 1. bo you currently work in agriculture, or have you within the last 10 years worked in agriculture, or a staff penon? Yes / No 2. Have you worked in agriculture, or a telesat three years consecutively? Yes / No 3. Is the operation that you work on or worked on located in San Diego County? Yes / No If the participant has yeed. Yes to questions 1.2 and 3. they are not eligible to participant. Notify the participant that the assessment will ake up to 30 minutes. Read aloud or summarize the consent form. If they consent, obtain their signature. Has the participant signed the consent form? Yes / No Where is the main location of the agricultural operation located? City/Town	Other:	- Notes to the surveyor are <u>underlined</u>
What is your position at the operation? What is your position at the operation (Ex: Farm or Ranch):* What is your position at the operation? It has been any years have you worked in agriculture in your career? In total, how many years have you worked in agriculture for at least three years consecutively? Yes / No If the participant answered 'No' to questions 1.2 or 3. they are not eligible to participant answered 'No' to questions 1.2 or 3. they are not eligible to participant suspender consent of form. If they consent obtain their signature. He participant answered 'No' to questions 1.2 and 3. they are eligible to participant signed the consent form? Yes / No Where is the main location of the agricultural operation located? City/Town Zip Code_ If you do not wish to answer, please write "Prefer not to state." What is your position at the operation leased or owned this land? Does the operation cultivate additional locations? Yes / No If so, in which communities are the additional parcels located? Does the operation own or lease the majority of its land? Own / Lease / Even mix of both What type of operation do you identify with a parcel located? Does the operation do you identify as? Annual crops? Perennial Crops? Livestock / Nursery Production / Other: is the operation does you repeated no have?		
What is the best vay to reach your What is the best vay to reach your Florage Email In total, how many years have you worked in agriculture in your career? In total, now many earn share you worked in agriculture or a least three years consecutively? Yes / No 2. Have you worked in agriculture or a least three years consecutively? Yes / No 2. Have you worked in agriculture or a least three years consecutively? Yes / No 2. Have you worked in a least three years consecutively? Yes / No 3. Is the operation that you work on or worked on located in Sun Diego County? Yes / No If the participant answered 'No' to questions L. 2 and 3, they are eligible to participant. Notify the participant and the sunsement will take up to 30 minutes. Boad alload or summarize the consent form? He you work on or worked on located or worked the summarized to the consent form? Yes / No Where is the main location of the agricultural operation located? City/Town		What is your position at the operation?
What is the best vay to reach your What is the best vay to reach your Florage Email In total, how many years have you worked in agriculture in your career? In total, now many earn share you worked in agriculture or a least three years consecutively? Yes / No 2. Have you worked in agriculture or a least three years consecutively? Yes / No 2. Have you worked in agriculture or a least three years consecutively? Yes / No 2. Have you worked in a least three years consecutively? Yes / No 3. Is the operation that you work on or worked on located in Sun Diego County? Yes / No If the participant answered 'No' to questions L. 2 and 3, they are eligible to participant. Notify the participant and the sunsement will take up to 30 minutes. Boad alload or summarize the consent form? He you work on or worked on located or worked the summarized to the consent form? Yes / No Where is the main location of the agricultural operation located? City/Town	1	What is your preferred language? English / Spanish / Other:
What is the best vay to reach your What is the best vay to reach your Florage Email In total, how many years have you worked in agriculture in your career? In total, now many earn share you worked in agriculture or a least three years consecutively? Yes / No 2. Have you worked in agriculture or a least three years consecutively? Yes / No 2. Have you worked in agriculture or a least three years consecutively? Yes / No 2. Have you worked in a least three years consecutively? Yes / No 3. Is the operation that you work on or worked on located in Sun Diego County? Yes / No If the participant answered 'No' to questions L. 2 and 3, they are eligible to participant. Notify the participant and the sunsement will take up to 30 minutes. Boad alload or summarize the consent form? He you work on or worked on located or worked the summarized to the consent form? Yes / No Where is the main location of the agricultural operation located? City/Town	is anyone neiping you fill out this assessment?	What gender do you identify with? Male / Female / Prefer not to state / Other:
Name of Agricultural Operation (Ex: Farm or Ranch):* Name of Agricultural Operation (Ex: Farm or Ranch):*	\$	What age group are you in? <20 / 20 - 29 / 30 - 39 / 40 - 49 / 50 - 59 / 60 - 64 / 65 or older
Name of Agricultural Operation (Ex: Farm or Ranch):* 1. Do you currently work in agriculture, or have you within the last 10 years worked in agriculture and a last on the years consecutively? Yes / No 2. Have you worked in agriculture for at least three years consecutively? Yes / No 3. Is the operation that you work on or worked on located in Sam Diego County? Yes / No 3. Is the operation that you work on or worked on located in Sam Diego County? Yes / No 1. Let participant answered? Yes / to questions 1. 2 or 3, they are not eligible to participant. Notify the participant that the assessment will take up to 30 minutes. 1. Bo you currently work in agriculture, or have you within the last 10 years worked in agriculture, and owner, manager or staff penon? Yes / No 1. Let participant answered? Yes / to questions 1. 2 or 3, they are not eligible to participant. Notify the participant that the assessment will take up to 30 minutes. 1. Bo you currently work in agriculture, or have you within the last 10 years worked in agriculture, or have you within the last 10 years worked in agriculture, or have you within the last 10 years worked in agriculture, or have you within the last 10 years worked in agriculture, or have you within the last 10 years worked in agriculture, or have you within the last 10 years worked in agriculture, or have you within the last 10 years worked in agriculture, or have you within the last 10 years worked in agriculture, or have you within the last 10 years worked in agriculture, or have you within the last 10 years worked in agriculture, or have you within the last 10 years worked in agriculture, or have you within the last 10 years worked in agriculture, or have you within the last 10 years worked in the participant three years on such your agriculture, or have you within the last 10 years worked in the participant the year your agriculture, or have you within the last 10 years worked the your participant the participant the year your years on such your your years on a last 1		Phone Email
## 1. Do you currently work in agriculture, or have you within the last 10 years worked in agriculture, or have you within the last 10 years worked in agriculture for at least three years consecutively? Yes / No 2. Have you worked in agriculture for at least three years consecutively? Yes / No 3. Is the operation or worked on located in San Diego County? Yes / No If the participant answered 'No' to questions 1.2 or 3. they are not eligible to participant. Notify the participant that the assessment will take up to 30 minutes. Read aloud or summarize the consent form. If they consent, obtain their signature. Has the participant suspend the consent form? Yes / No Where is the main location of the agricultural operation located? City/TownZip Code_ Since what date has the operation leased or owned this land?	Name of Agricultural Operation (Ex: Farm or Ranch).*	In total, how many years have you worked in agriculture in your career?
What is your position at the operation?* What is your position at the operation? What is your position at the operation? Which race, ethnicity or nationality do you identify with? If you do not wish to answer, please write "Prefer not to state." What is your gender? What is your gender? What is your gender? What your gender? What your gender what you work on or weeked no located in San Diego County? Yes / No If the participant savered 'No' to questions 1,2 or 3, they are not eligible to participant. Notify the participant that the assessment will lake up to 30 minutes. Read aloud or summarize the consent form. If they consent, obtain their signature. Has the participant signed the consent form? Yes / No Where is the main location of the agricultural operation located? City/TownZip Code	rame of Agricultural operation (Extramin of Nation).	
What is your position at the operation?* If the participant answered 'No' to questions 1,2 or 3, they are not eligible to participant. Do not continue. If the participant maswered 'No' to questions 1,2 or 3, they are not eligible to participant. Do not continue. If the participant maswered 'No' to questions 1,2 and 3, they are eligible to participant. Notify the participant that the assessment will take up to 30 minutes. Road aloud or summarize the consent form. If they consent, obtain their signature. Has the participant signed the consent form? Yes / No Where is the main location of the agricultural operation located? City/TownZip Code_ Since what date has the operation leased or owned this land? Does the operation cultivate additional locations? Yes / No If so, in which communities are the additional parters located? Does the operation own or lease the majority of its land? Own / Lease / Even mix of both What its your gender? What type of operation do you identify as? Annual crops / Permail Crops / Livestock / Nursery Production / Other. Is so, they certificated noses your operation have?		
Which race, ethnicity or nationality do you identify with? If you do not wish to answer, please write "Prefer not to state." What is your gender? What is your gender? What is your gender? It is the operation of year to experiment of year to the participant was presented in the session of the session o		3. Is the operation that you work on or worked on located in San Diego County? Yes / No
Which race, ethnicity or nationality do you identify with? If you do not wish to answer, please write "Prefer not to state." What is your gender? What is your gender? What is your gender? It is the operation of year to experiment of year to the participant was presented in the session of the session o	What is your position at the operation?*	If the participant answered 'No' to questions 1, 2 or 3, they are not eligible to participate. Do not continue,
Which race, ethnicity or nationality do you identify with? If you do not wish to answer, please write "Prefer not to state." What is your gender? What is your gender? What is your gender? What is your gender? Is so, in what date when the majority of its land? Own / Lease / Even mix of both What is your gender is the majority of its land? Own / Lease / Even mix of both What is your gender is the majority of its land? Own / Lease / Even mix of both What is your gender is the majority of its land? Own / Lease / Even mix of both What is your gender is the majority of its land? Own / Lease / Even mix of both What is your gender is the majority of its land? Own / Lease / Even mix of both What is your gender is the consent form. If they consent obtain their signature. Has the participant signed the consent form? Is flowed on the agricultural operation located? City/Town	, ,	
Which race, ethnicity or nationality do you identify with? If you do not wish to answer, please write "Prefer not to state." What is your gender? What is your gender? Blass the participant signed the consent form? Yes / No Where is the main location of the agricultural operation located? City/Town Zip Code	\$	
to answer, please write "Prefer not to state." City/Tow		Has the participant signed the consent form? Yes / No
What is your gender? What is your gender? What tis your gender? What tis your gender? What tis your gender of peration lose of the same of the sam	Which race, ethnicity or nationality do you identify with? If you do not wish	Where is the main location of the agricultural operation located?
What is your gender? What is poor peration on the poor peration of you identify as? Annual crops, I Perantal Crops, I Vissotok, Warsery Production / Other. Is the operation of you identify as? Annual crops, I Perantal Crops, I Vissotok, Warsery Production / Other. Is the operation of you operation have?	to answer, please write "Prefer not to state."	
## So, in which communities are the additional parcels located? Does the operation own or lease the majority of its land? Own / Lease / Even mix of both What is your gender? What type of operation do you identify as? Annual crops / Livestock / Nursery Production / Other: Is the operation certified? Yes / No If so, what type of operation do you identify as? Annual crops / Livestock / Nursery Production / Other: Is the operation certified? Yes / No If so, what crops / Livestock / Nursery Production / Other: Is the operation certified? Yes / No		
What is your gender? What type of operation do you identify as? Annual crops / Perennial Crops / Livestock / Nursery Production / Other: Is the operation certified? Yes / No If so, what extification does your operation have?		
Annual crops / Perennial Crops / Livestock / Nursery Production / Other: \$\display \text{ Is the operation certificat? Yes / No} \text{ Is so, what certification does your operation have?}		Does the operation own or lease the majority of its land? Own / Lease / Even mix of both
Is the operation certified? Yes / No If so, what certification does your operation have?	What is your gender?	
If so, what certification does your operation have?		1 1 1 1 1 1 1 1 1 1 1 1 1 1 1 1 1 1 1 1
Which labor do you use? Self / Family / Staff / Contract / Apprentices / Advisers		If so, what certification does your operation have?
		Which labor do you use? Self / Family / Staff / Contract / Apprentices / Advisers

San Diego Agricultural Planning Program | Producer Needs Assessment













Purpose

This Needs Assessment is intended for agricultural producers in San Diego County. The assessment is part of the Agricultural Planning Program which focuses on regional planning involving agriculture in San Diego County. The Agricultural Planning Program is funded by a grant from the California Department of Conservation, administered by the San Diego County Local Agency Formation Commission (LAFCO) and managed by the Resource Conservation District of Greater San Diego County (RCDGSDC), with support from our project partner Mission RCD (MRCD) and outreach partners Community Healthy Improvement Partners (CHIP) and Foodshed. This producer needs assessment will be distributed to approximately 400 participants. A series of stakeholder listening sessions will follow the assessment to explore these topics in greater depth. The results of this assessment and the listening sessions will inform agricultural support organizations in San Diego which policies and technical assistance resources can better support local agricultural producers.

Eligibility

This assessment is intended for agricultural producers in San Diego County. In order to participate, you should have (1) worked on an agricultural operation as an owner, manager or staff person of the operation in the last ten years

(2) for three years consecutively (3) in San Diego County.

If you do not meet all three of these criteria, you should not complete the assessment.

Please answer the questions below to see if you are eligible to take this assessment.

To move forward and back between questions, select the arrow on the top right corner.

Listening Sessions

Feb 22nd from 11am – 1pm

- Lindo Lake Park, Lakeside
- 16 Producers

May 2nd from 9am – 11am

- SD Farm Bureau, Escondido
- 11 Producers

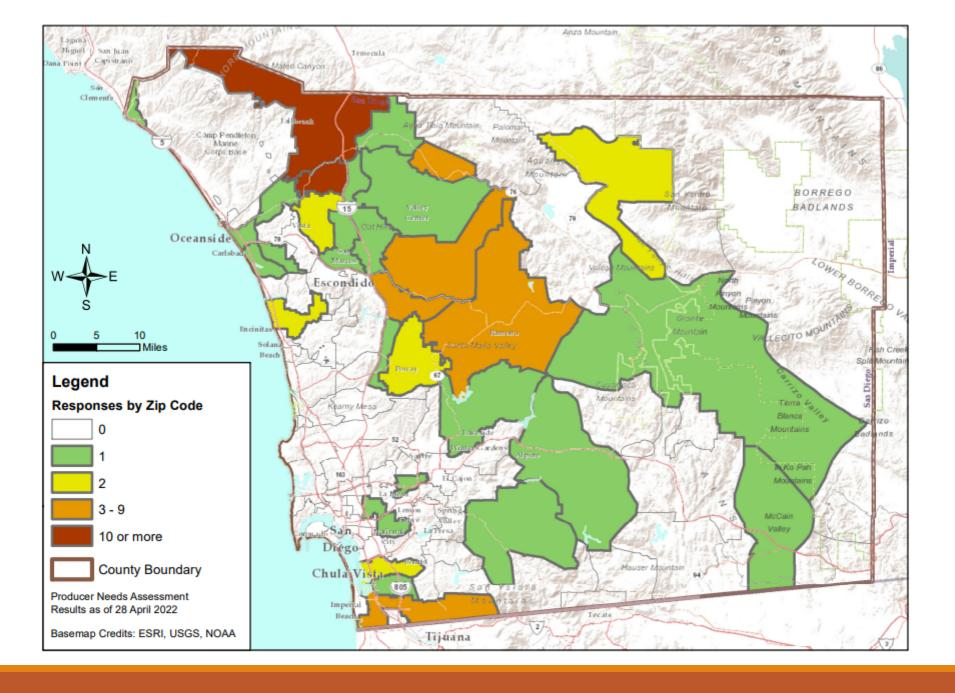
Facilitators

- Joel Kramer RCD GSDC, Ag Specialist
- Odette Gonzalez RCD GSDC Board Member
- Darcy Cook Mission RCD, Executive Director
- Toni Kraft Farm to Institution Center, Senior Program Manager
- Bea Alvarez Foodshed and Solidarity Farm, Climate Resilience Project Coordinator

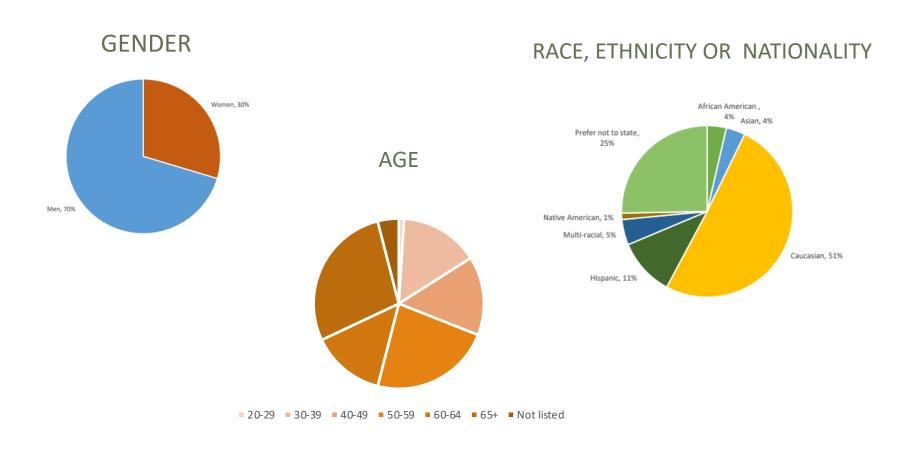




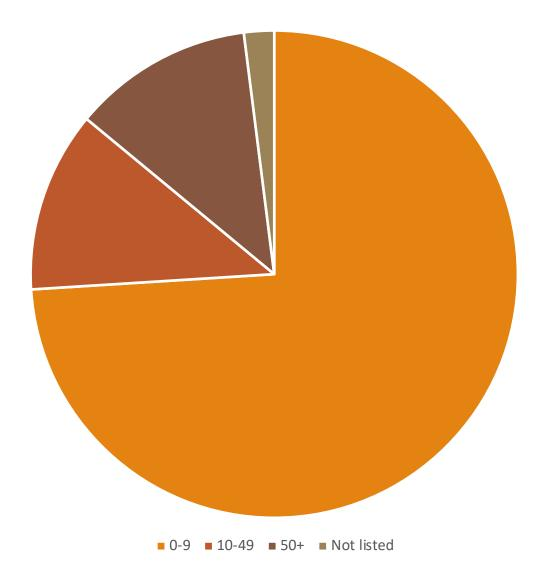
Summary of Key Findings



Demographics - Respondents



Demographics Farm Size

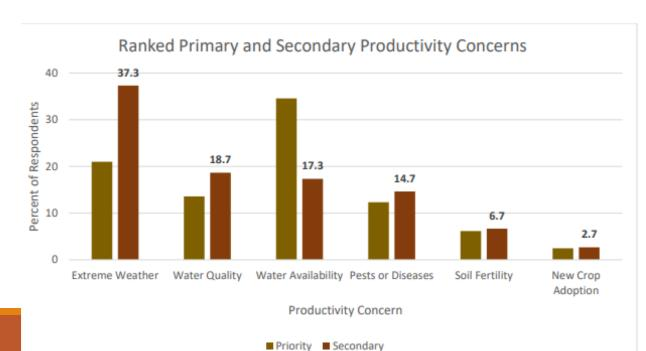



Concerns with Climate Change

Leading 1st and 2nd priority productivity concerns

Regional programs addressing Extreme Weather

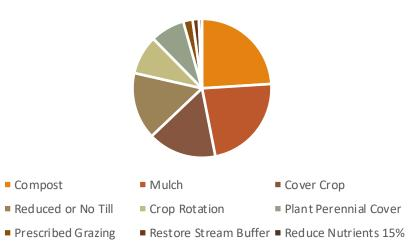
- UCCE Agricultural Advisors
- City of San Diego Climate Action Plan
- County of San Diego Regional Decarbonization Framework
- Food Systems Alliance Food Vision 2030





Conservation Practices

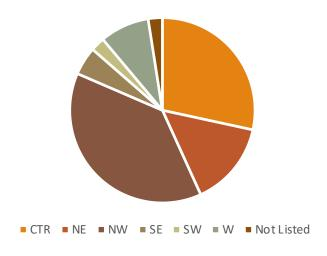
Types of Conservation Practices



Туре	Percentage (n=81)
Compost	81%
Mulch	78%
Cover Crop	54%
Reduced or No Till	53%
Crop Rotation	31%
Plant Perennial Cover	27%
Prescribed Grazing	7%
Restore Stream Buffer	5%
Reduce Nutrients 15%	2%

Conservation Practices

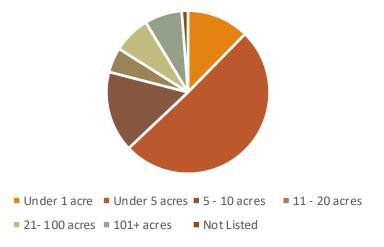
Regions Using Practices



Region	Communities (n=81)
Northwest (NW)	38%
Central (CTR)	28%
Northeast (NE)	15%
West (W)	9%
Southeast (SE)	5%
Southwest (SW)	2%
Not Listed	2%

Conservation Practices

Size of Operations



Region	Communities (n=81)
Under 1 acre	12%
Under 5 acres	51%
5 - 10 acres	16%
11 - 20 acres	5%
21- 100 acres	7%
101+ acres	7%
Not Listed	1%

- > Types of Growers
- Length of Time Applying Practices



Policy Phase

March – September 2022




Moving into the Policy Phase

- Water Availability
- > Extreme Weather
- Market Prices
- > Input Costs
- Streamlining Regulations and Programs
- Labor Availability and Quality
- Land Costs and Access



Creating a Strategic Plan

- Topical Policy Meetings July 2022
- Strategic Planning Meeting September 2022
- Creation of Working Groups
- > Final Report





We Are Here to Help



- Soil Sampling
- Irrigation Evaluation
- Conservation Grant Application Support
- Guidance on Conservation Practices
- Habitat Plant Selection
- Free Chipping for Defensible Space







Codi Hale ag@rcdsandiego.org (619) 562 – 0096 x 104