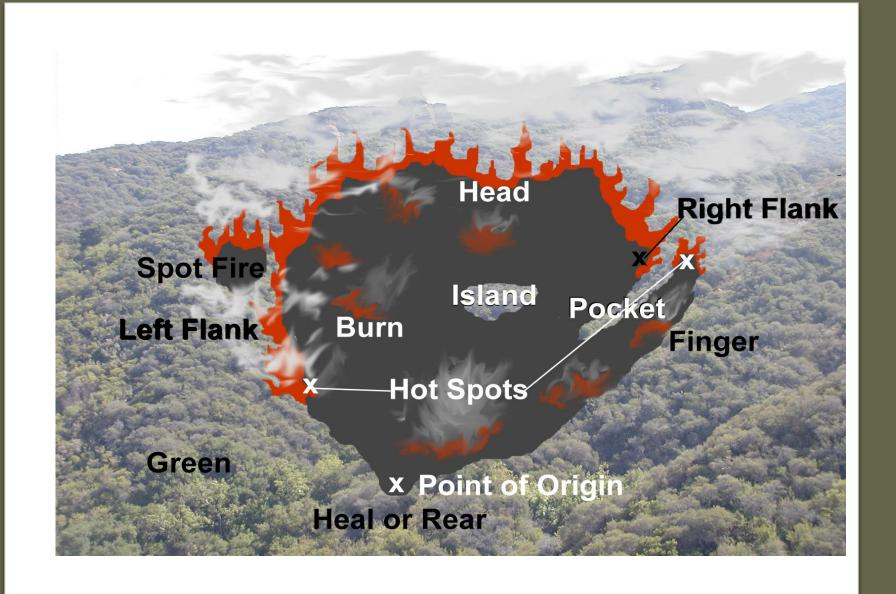


Wildland Fire Training for Commercial Growers



### Parts of a Fire

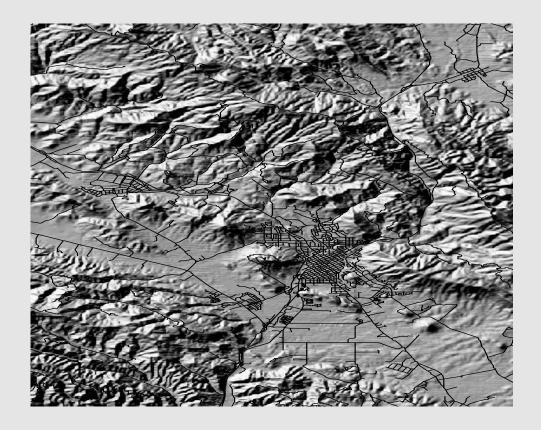


Three Factors Which Influence Fire

Fuel

Topography

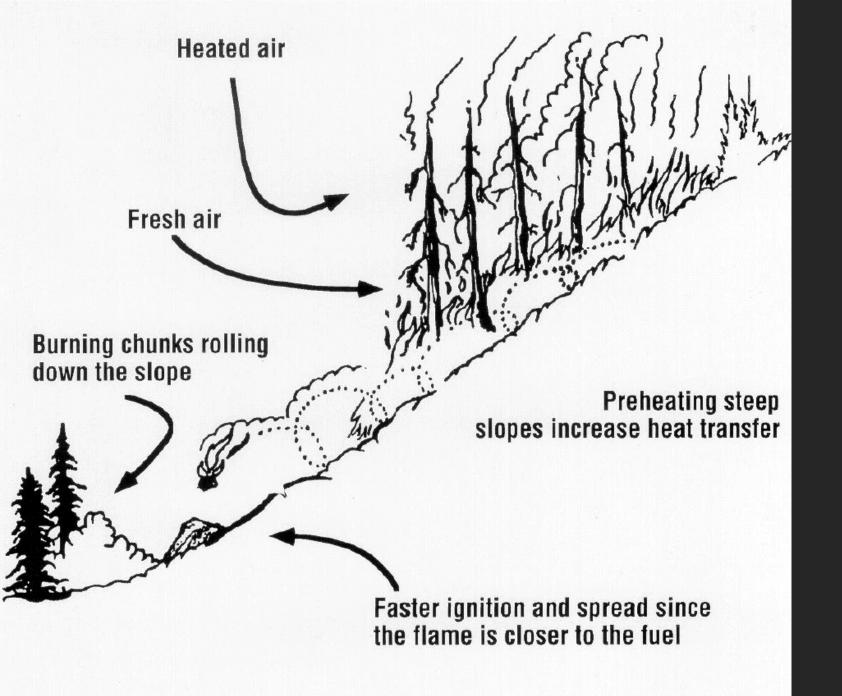
- Weather
  - <u>Most</u> <u>influential on</u> <u>the fire.</u>



### Topography

#### Air Flow

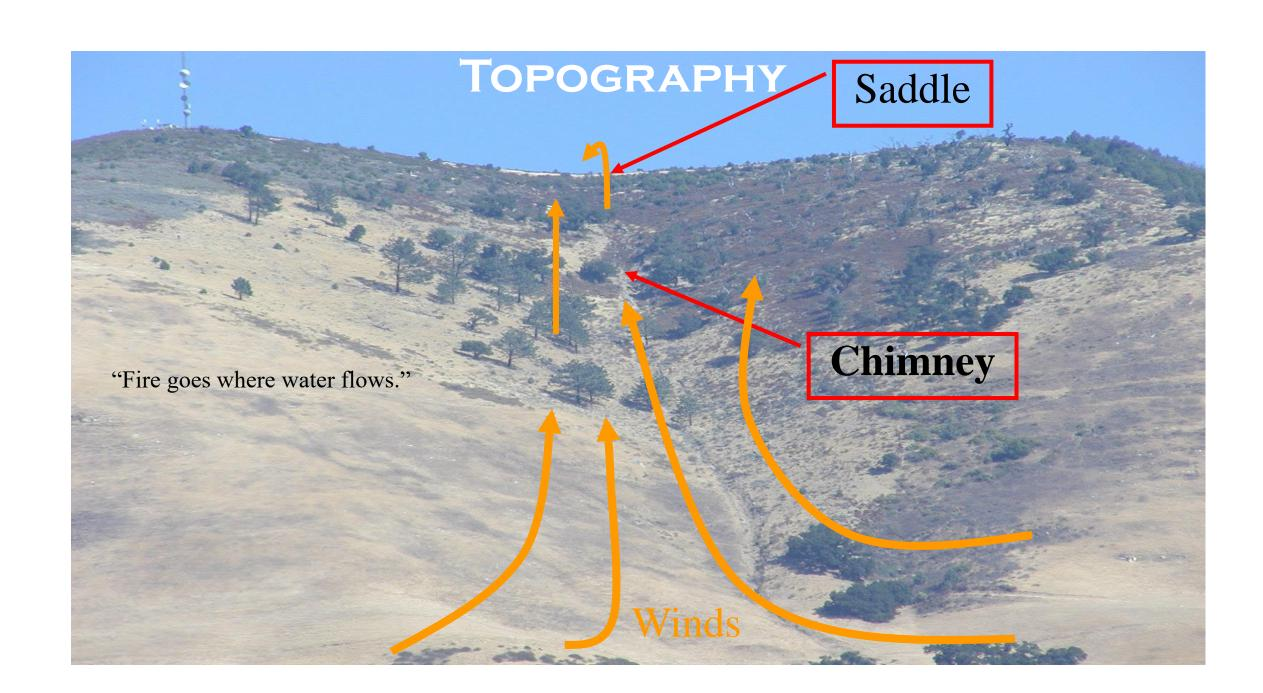
 Surface winds will usually be shaped by the canyon, following the canyon's direction, forming strong eddies and strong upslope currents.

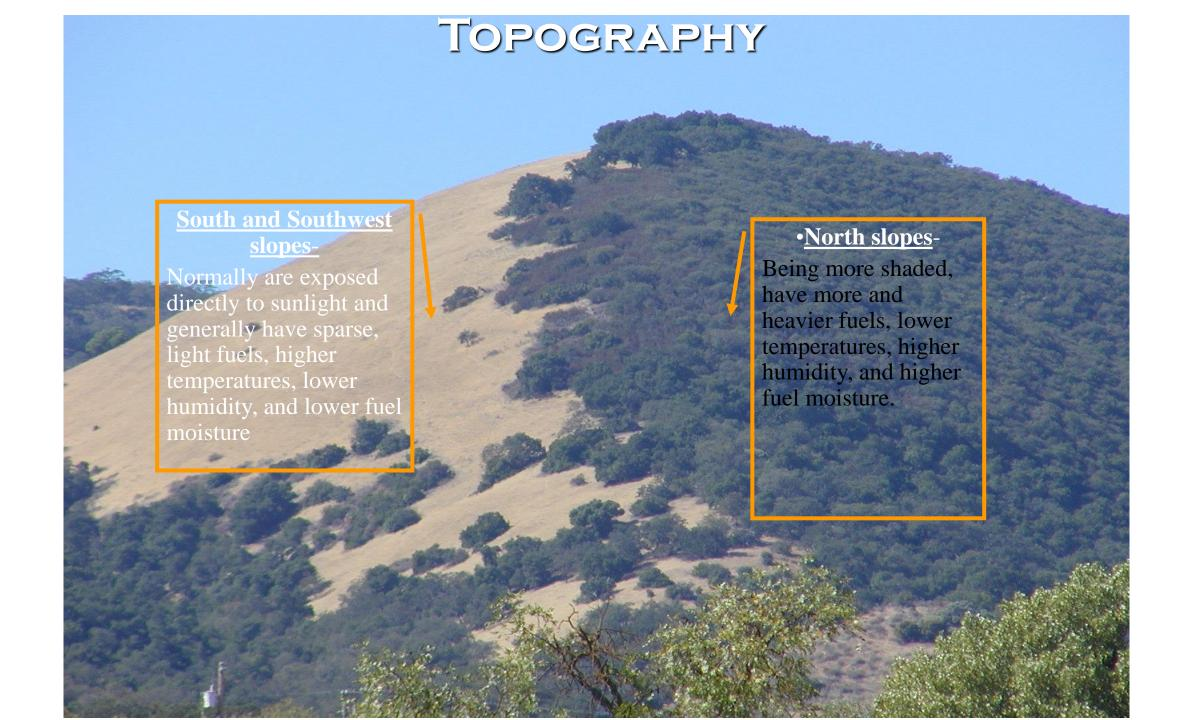


Effects of Slope on a Wildfire



# Effects of Slope on a Wildland Fire





Weather



# WEATHER ELEMENTS THAT INFLUENCE FIRE BEHAVIOR

### **WIND**

- Pushes fire
- Most influential

#### **TEMPERATURE**

Dries out fuel

### **RELATIVE HUMIDITY**

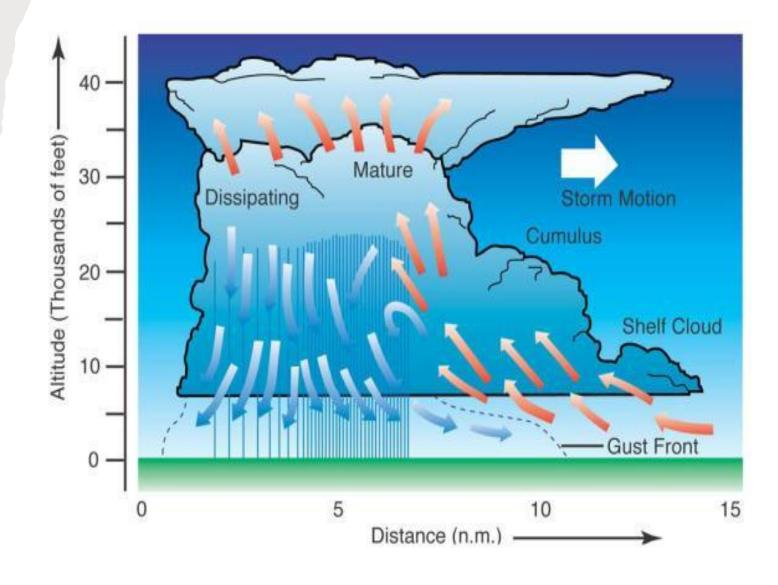
Allows moisture to escape from fuel

### Effects of Offshore Winds on a Wildland Fire



### THUNDER CLOUDS — CUMULONIMBUS

- Strong down drafts when thunder cell collapses.
- Can reach heights of 35,000'
- Major safety concern to firefighters





### PYRO-CUMULONIMBUS CLOUDS —

- The fire is making its own weather.
- Results form an intense fire with rapid growth
- Strong potential down drafts when cell collapses.
- Major safety concern to firefighters

### AIR TEMPERATURE



### IF THE TEMPERATURE INCREASES BY 20 DEGREE THE RH WILL DROP 10%



AIR TEMP AFFECTS FUEL TEMP.

### COMMON TERMS USED TO DESCRIBE FUELS BY TYPE.

### Grass

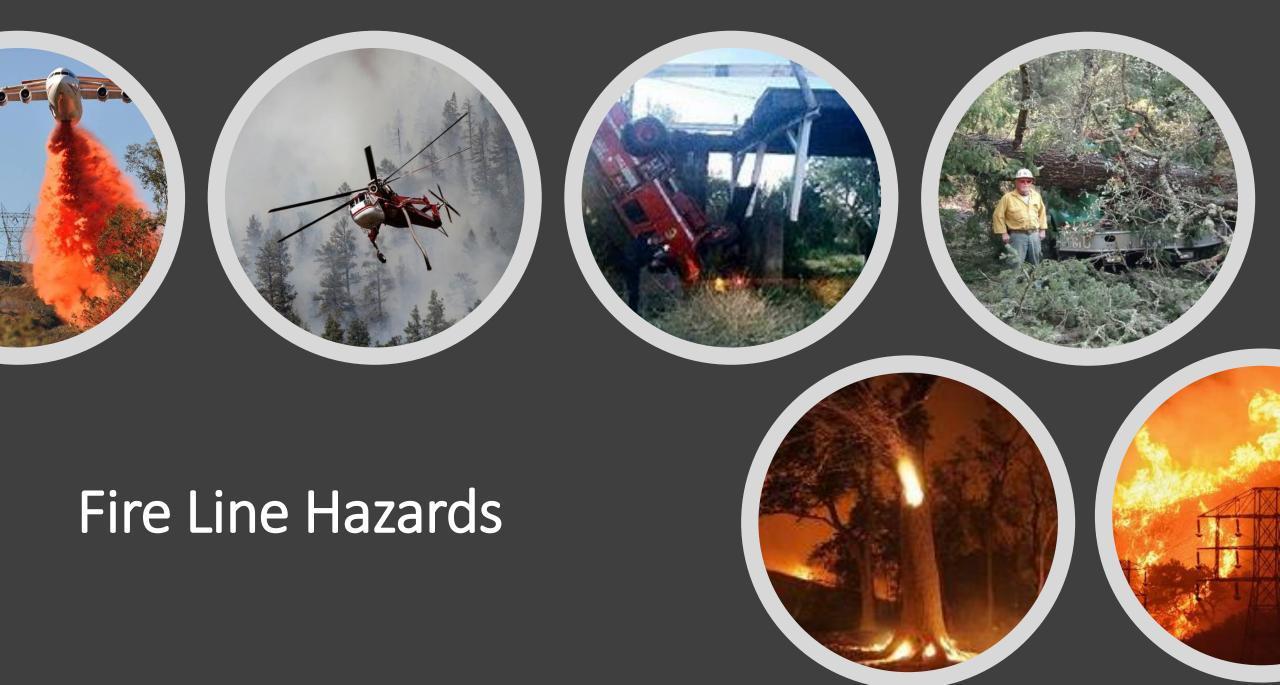
- Light and flashy
- Easily effected by wind

### Brush

- Heavy and intense burning
- Gives off a lot of BTU at low heights

### Timber

Above Ground fires with crown fire potential



### Fire Line Hazards








- Do not stand under the drops from fixed wing or rotor wing aircraft
  - Type 1 tanker up to 24,000 gal
  - Type 3 tanker 1,200 gal
  - Type 1 copter up to 3,000 gal
  - Type 2 copter 360 gal
- Water weights 8.35 lbs a gallon
- Retardant 9 lbs per gal



## Fire Line Hazards Powerlines

- Consider live till deenergized and grounded
- Dense smoke can cause a powerline to ground arc
- Down line on fence can energize the fence for miles

### Fire Entrapment or Burnover



What is the experience and training of the individual(s) involved?

Does it allow them to recognize the situation they are in and make the appropriate response?

Do they have knowledge of all the pertinent factors?

Can they recognize it in time?

• In a real fire entrapment or burnover, the human dimension is a critical factor:

 Situational Awareness

### Situational Awareness





L.C.E.S.

- Lookout
- Communication
- Escape Route
- Safety Zone



### Safety Zone

