

# TAHOE FRIENDLY LANDSCAPE DESIGN







Jennifer Cressy and Kathleen Maston, UCCE Master Gardeners of Lake Tahoe



# Tahoe Friendly Garden

A Tahoe Friendly Garden design uses less water, less fertilizer and fewer pesticides, is defendable from wildfire, protects water quality and includes a diversity of plants and design features

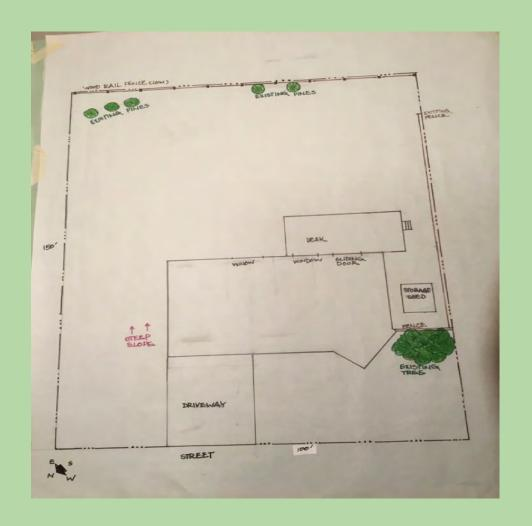




Traditional European/East Coast Landscapes vs. Tahoe Friendly Gardens

# Site Analysis: Base Plan

- Your house
- Other structures
- Retaining walls
- Boulders
- Slopes
- Existing trees
- Vegetation you plan to keep



# Site Analysis:

## Challenges and Opportunities

- Sun exposure
- Existing shade
- Wind direction
- Views
- Noise
- Drainage
- Snow storage
- Wildfire hazards

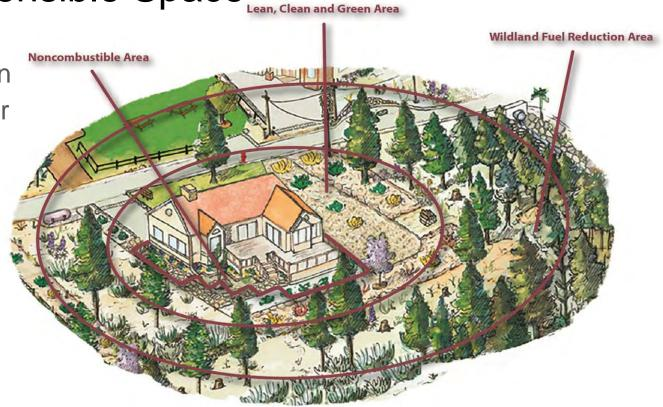


Design for Defensible Space

• Zone 0: (0-5 ft) Non Combustible/Ember Resistant Zone

• Zone 1: (5-30 ft) Lean, Clean and Green Zone

Zone 2: (30-100 ft)
 Wildland Fuel
 Reduction Zone



## Defensible Space: Zero to 5 feet

- Ember resistant area around structure
- Little to no vegetation in this area.
- Rock Mulch
- Plants-native/adapted groundcovers with drip irrigation or maintained lawn
- No foundation planting!



### Lean Clean and Green

- Use a mosaic design
   landscape approach
- Plant and maintain healthy native/adapted climate adapted plants
- Separate ladder fuels
- Remove flammable debris





Design Examples for Lean, Clean and Green





#### Fuel Reduction Area – 30 to 100 feet

# Design for Water Quality

- Prevent erosion
- Keep all water on site
- Don't pollute
- TahoeBMP.org





Questions before we start thinking about how to plan a landscape design?

## Localscaping

Simple 5 step process to Landscape Design



## Step One – Block Central Open Shapes

- Contrast of open and filled spaces
- Resting space for the eyes
- Multiple materials to choose from
- Lawns are a popular choice





#### Central Open Shapes - Lawns





#### Design for Efficiency and Function

- Choose simple shapes
- Eliminate problem areas
- Irrigate efficiently

### Step Two – Define Gathering Spaces







- Patios use no water and can be fire resistant
- Water permeable
- Don't have to move the furniture to mow the lawn
- Customizable

### Step Three – Block Activity Zones


- Pets
- Kids
- Pollinators
- Spas
- Gardens
- Storage













#### Step Four – Connect the Spaces







- Connect the open central shapes, gathering spaces and activity zones.
- Draw you eye through the landscape
- Provide a contrast in texture
- Function as a fuel break
- May count as land coverage

## Step Five – Block your Planting Spaces

- Place plants where you can enjoy them and for curb appeal
- Pay attention to plant density and selection for defensible space
- Plant for water quality
- Hydrozone your plants for water efficiency
- Plant for habitat





#### A Five Step Approach to Landscape Design

#### Start with the big picture

- 1. Central Open Space
- 2. Gathering Spaces
- 3. Activity Zones
- 4. Pathways
- 5. Planting Areas



## **Questions?**

Ready, Set, Plan!



#### Site Analysis: Base Plan

- Your house
- · Other structures
- Retaining walls
- Boulders
- Slopes
- Existing trees
- Vegetation you plan to keep



#### Site Analysis:

#### Challenges and Opportunities

- Sun exposure
- Existing shade
- Wind direction
- Views
- Noise
- Drainage
- Snow storage
- Wildfire hazards



#### Five Step Approach to Landscape Design:

- 1. Central Open Space
- 2. Gathering Spaces
- 3. Activity Zones
- 4. Pathways
- 5. Planting Areas

#### Join virtually at https://tinyurl.com/stpudworkshop



# DESIGNING TAHOE FRIENDLY GARDENS

Do it right the first time. Place and select the right plants in the right place.

TUESDAY 8/1: 6 pm - 7:30 pm



Hosted at South Tahoe Public Utility District 1275 Meadow Crest Drive stpud.us



# DRIP IRRIGATION &

What you wish you knew about efficient irrigation practices and technology.

TUESDAY 8/22: 6 pm - 7:30 pm



Hosted at South Tahoe Public Utility
District 1275 Meadow Crest Drive
stpud.us