Coastal California Vegetables: Pathology Update

Steven Koike
University of California
Cooperative Extension

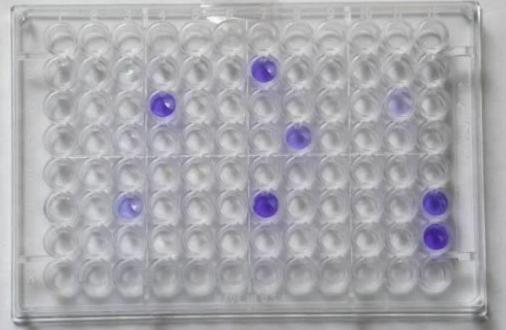
Virus diseases of plants

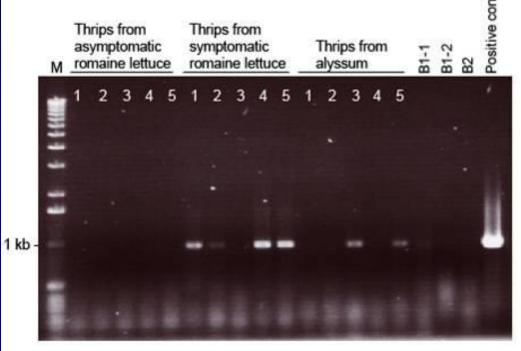
- Difficult to diagnose:
 - Overlapping symptoms: many viruses
 - Overlapping symptoms: other problems
 - No visual signs of the pathogen
 - Symptoms are variable
 - Age of plant when infected
 - Crop cultivar
 - Time of year or weather conditions
 - Strain of the virus
 - Multiple viruses can infect the same plant
 - Most tests are serological / molecular



FOR TESTING USE ONLY

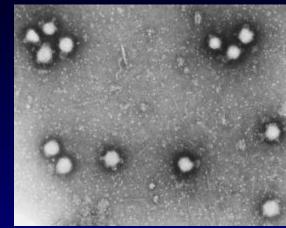







Virus diseases of plants


- Complex systems
 - Host plant
 - Virus pathogen
 - Vector that spreads the virus
 - Alternate hosts
 - Other crops
 - Weeds and surrounding vegetation
 - Over-wintering hosts
 - Source of primary inoculum: seed, vegetative propagation, alternate hosts, (soil)






Virus diseases in 2015

- Why? Vector dynamics:
 - Mild winter
 - Warm spring
 - Little rain: early dry down of hill vegetation
- Which crops?
 - Lettuce, spinach, Brussels sprouts, cauliflower,
 Swiss chard, beet, cilantro, radicchio, tomato
- Which viruses?
 - CMV, INSV, TSWV, LMV, AMV, BCTV, BWYV



















Impatiens necrotic spot virus















Cucumber mosaic virus and Tomato spotted wilt virus

Virus diseases of plants

Management:

- Host plant:
 - resistant cultivars, site selection, crop rotation
- Vector:
 - insecticides*, site selection, IPM
- Alternate hosts:
 - weed control, site selection, crop rotation, host-free periods
 - * Insecticides do not completely prevent infection.























